






POLYMERIC/JOINTING SANDS - ADHESIVE - SEALERS - CLEANERS - FABRIC GEOGRID - WALL SYSTEMS & ENGINEERING - BASE REPLACEMENT EROSION & IRRIGATION - DIAMOND BLADES - ACCESSORIES



INTRODUCTION 02-07

POLYMERIC/JOINTING SAND 08-09

ADHESIVE 10-13

SEALERS 14-21

CLEANERS 22-25

FABRIC 26-33

GEOGRID 34-37

WALL SYSTEMS 38-41

BASE REPLACEMENT 42-43

EROSION & IRRIGATION 44-49

DIAMOND BLADES 50-53

ACCESSORIES 54-61

RESOURCES & REFERENCE 62-67

ABOUT SRW PRODUCTS

Welcome!

Over the past 30 plus years we've become leaders in the hardscape industry because we know it's people & partnerships that truly matter. We're family owned & operated by three generations & with that we have learned how hardscapes bring people together.

Our dealer-based company continues to thrive because of our team's commitment to helping your business succeed. Keeping to this goal, we have invested &



continue to invest in fortifying our infrastructure, expanding our staff, manufacturing, production, & distribution centers to quickly respond to the needs of our customers from coast to coast.

Our success is partnered with yours. Our high-quality hardscape accessory products ensure the triumph of our partnership.

We provide so much more than products, because we believe in people & partnerships. Our Territory Sales Representatives & Customer Service Team have formed long-lasting relationships by getting to know their customer's individual needs and providing customized solutions.

Our Product Management Team cannot be matched with their expertise in product knowledge & developing innovative products. We have created excellent educational materials. In addition, they are available to provide you with expert consultation.

Our company continues to grow, & we remain both innovative & comprehensive in our product base. We appreciate your business & are especially grateful for future opportunities to partner with you.

At SRW Products we promise to continue to focus on our key priorities of PEOPLE, PRODUCTS & PARTNERSHIPS.



After all, we are SRW Products. No one does it better!

Varid Onton

David Orton, CEO



Jason Orton

V.P. of Sales & Marketing
Southeast/New England Region

Cell: 763-350-3327 Office: 763-260-8715

Email: jasonorton@srwproducts.com



Tim Sanborn

Regional Sales Manager

West Region

Cell: 763-203-2966 Office: 763-260-8713

Email: timsanborn@srwproducts.com

DEALER NETWORK

Our products are available from leading hardscape suppliers across the United States & Canada. Over 4,300 dealers turn to SRW Products for the consistent quality & performance they have come to trust.



Dale Perbix

Regional Sales Manager
Central Region

Cell: 763-498-2775 Office: 763-260-8714

Email: daleperbix@srwproducts.com



Michael Anderson
Regional Sales Manager
Northeast Region
Cell: 856-952-2007 Office: 856-244-7004
Email: michaelanderson@srwproducts.com

Visit SRWProducts.com to meet our full sales team.

LOCATIONS

CORPORATE OFFICE

32005 126th Street PO Box 70 Princeton, MN 55371

Toll Free: 800-752-9326 Phone: 763-389-2722 Fax: 763-389-2725



WEST

DISTRIBUTION CENTER
4801 Feather River Blvd.
Unit 4

Oroville, CA 95965

Phone: 530-212-8272

NORTH/CENTRAL

DISTRIBUTION CENTER 32020 126th Street Princeton, MN 55371

Phone: 800-752-9326

SOUTHEAST

DISTRIBUTION CENTER 2441 Hwy 123 East Toccoa, GA 30577

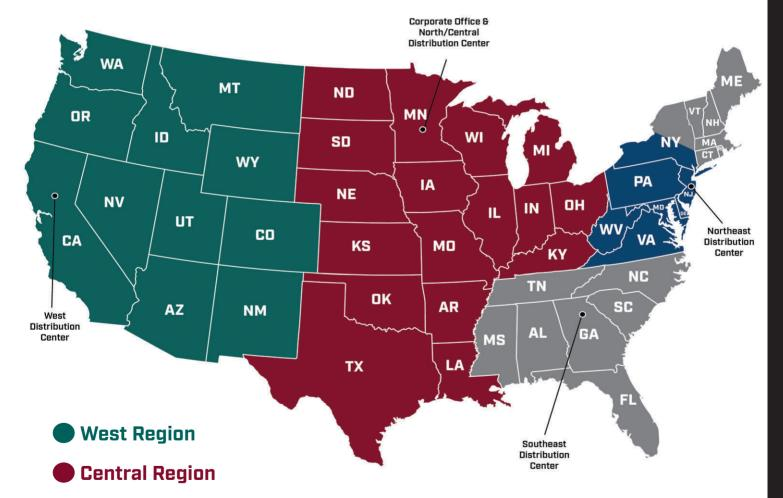
Phone: 762-204-1770

NORTHEAST

DISTRIBUTION CENTER

Rt. 55 Industrial Center 70 Sewell Street, Unit I Glassboro, NJ 08028

Phone: 856-244-7001



- Southeast/New England Region
- Northeast Region

Also serving Canada!

2023 NEW PRODUCTS



SF-8[™] Spray Foam Adhesive is a strong and durable 8-minute tack-free polyurethane adhesive. It is easy to use; works fast, & provides optimal coverage with a wide range of construction & hardscape materials. Essential Companion Products; SF-8[™] Dispenser Gun & SF-8[™] Cleaner

TRADITIONAL



Recommend Products

CRETE-RAIL™

Fiber reinforced concrete edging that provides rigid yet flexible support for hardscape projects.

Page 61



WETLOK™

Self-curing jointing material for all types of paving projects with joints of 3/16" to 5".

Page 9





POLYMERIC /JOINTING SANDS

Create strong, lasting hardscapes with polymeric & jointing sand. Our sands were developed based on feedback from industry professionals & perform to the highest expectations. With SRW polymeric & jointing sand, you can expect a clean installation with fast set-up, strong joints, longevity & durability.



TAN GRANITE

BLACK

IVORY

Features

- ► **Zero Haze:** Clear polymer technology, along with the removal of Portland, Fly Ash & Crushed Limestone (which are ingredients that cause hazing) set you up for a haze-free project.
- Zero Dust: Specially mixed to bind polymers & sand, reducing fines & creating a dust-free product.
- ➤ Zero Problems: Rain safe in just 10 minutes. Fastest set up time in the market helps with unforeseen weather.

Application

- ► Concrete Pavers
- Driveways
- ► Pool Decks
- ► Patios & Walkways
- Concrete Overlays & Non-Overlays

Pavermate Z3™ • Poly			
PART #	COLOR	SIZE	QUANTITY
SSAN PAVZ3 TAN	TAN	50 LB BAG	49 BAGS/PLT
SSAN PAVZ3 GRA	GRANITE	50 LB BAG	49 BAGS/PLT

PART #	COLOR	SIZE	QUANTITY
SSAN PAVZ3 BLK	BLACK	50 LB BAG	49 BAGS/PLT
SSAN PAVZ3 IVY	IVORY	50 LB BAG	49 BAGS/PLT

SIMPLY TOUGH



TAN

GRANITE

Features

- ▶ No haze
- ► High Strength

- Easy Activation
- ► One sand for all your needs

Application

- ► Porcelain Tile
- ► Concrete Pavers
- ► Natural Stone
- ► Patios & Walkways
- ► Concrete Overlays
- ► Pool Decks
- Driveways

Simply Tough [™] • Polymeric Sand • Joints up to 3/4″										
PART #	COLOR	SIZE	QUANTITY		PART #	COLOR	SIZE	QUANTITY		
SSAN ST TAN	TAN	50 LB BAG	49 BAGS/PLT		SSAN ST GRA	GRANITE	50 LB BAG	49 BAGS/PLT		

X-TREME"



TAN

GRANITE

Features

- No haze due to advanced polymer technology
- ► Strong, solid joints

- Long-lasting to prevent washout & weeds
- ► Rain safe in 20 minutes

Application

- ► Wetcast
- ► Natural Stone
- ► Patios & Walkways
- ► Pool Decks

X-treme [™] • Polymeric	(-treme™ • Polymeric Sand • Joints up to 6″										
PART #	COLOR	OR SIZE QUANTITY			PART #	COLOR	SIZE	QUANTITY			
SSAN XTRTAN	TAN	50 LB BAG	49 BAGS/PLT		SSAN XTRGRA	GRANITE	50 LB BAG	49 BAGS/PLT			

WETLOK'



TAN

GRANITE

BLACK

Features

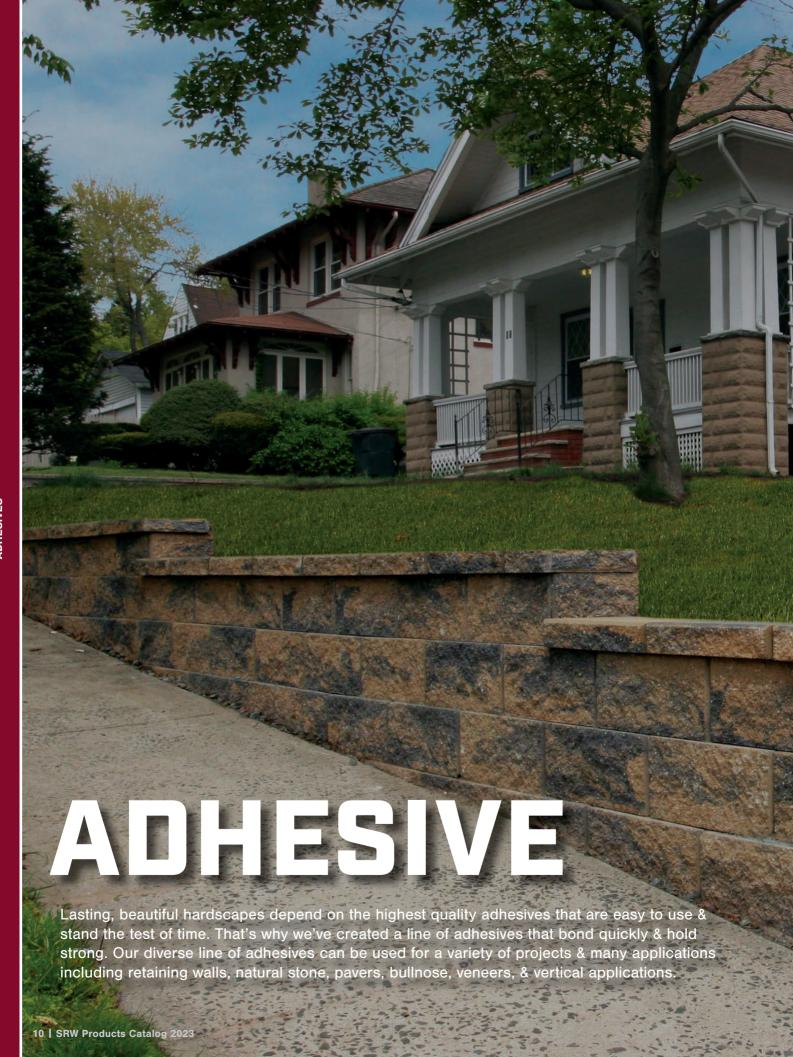
- ► Can be installed in the rain
- ► Pre-mixed & ready to use
- ► Use for joints 3/16" 5" (0.48 12.7cm) ► Easy to use, simply brush into joints
- ▶ Use with hybrid or traditional base
- ► Can keep unused product for future use
- Permeable
- ▶ 12-month shelf life
- Easy to use, simply brush into joints& compact with water
- ► Resists weeds & plant growth

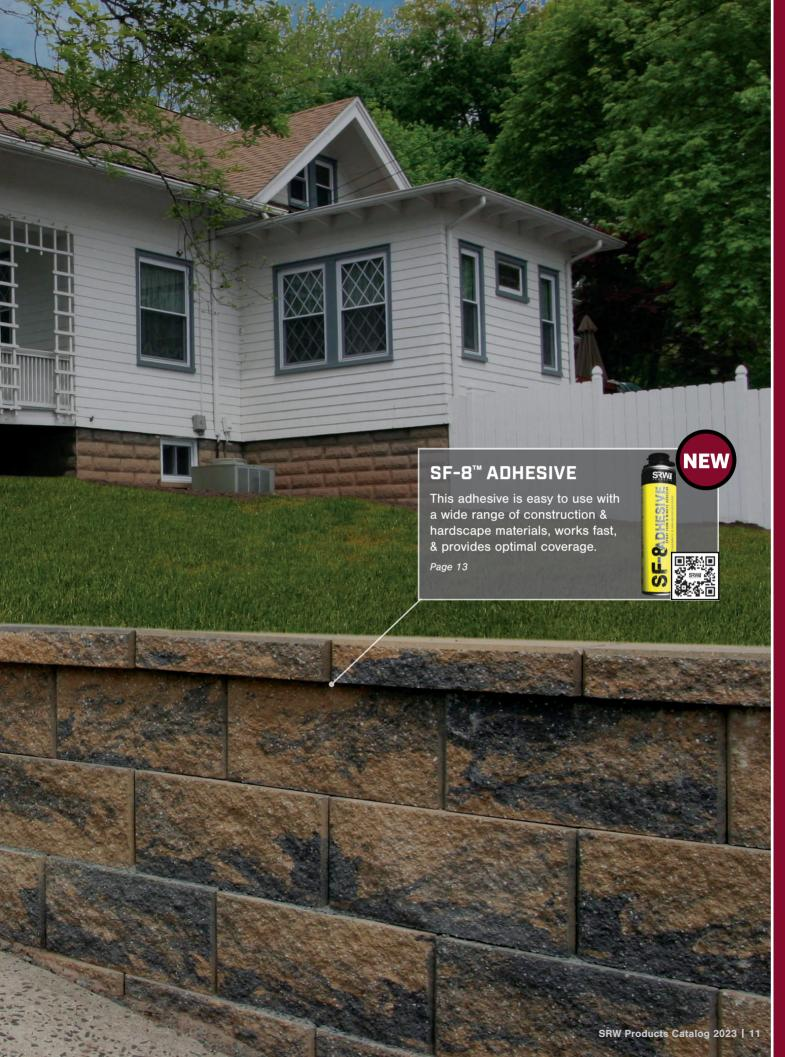
Application

- ► Pool Decks
- ► Natural Stone
- ► Wetcast
- ► Terracotta
- ► Concrete/Clay Pavers
- ► Patios & Walkways
- Installations with HexaBase[™] & other base replacements

WetLok • Permeable Jointing Sand • Joints up to 5"										
PART #	COLOR	SIZE	QUANTITY		PAF					
WETLOK TAN 36	TAN	36 LB TUB	65 TUBS/PLT		WETLOK					
WETLOK GRA 36	GRANITE	36 LB TUB	65 TUBS/PLT							

COLOR SIZE QUANTITY	PART #
BLACK 36 LB TUB 65 TUBS/PLT	WETLOK BLK 36
BLACK 36 LB TUB 65	WETLOK BLK 36





	SRVA PRODUCTS SURFACE APPLICATION	RETAINING WALLS	PAVERS/CONGRETE	POOL COPINGS	NATURAL STONE & Veneers	MANUFACTURED Stone	BRICK	OUTDOOR KITCHEN	MASONRY	METALS	МООВ	FOAMBOARD	MOST PLASTIGS	GLASS & MIRROR	CERAMIC TILE	FIRE PITS
F	VERTICAL INSTANT LOCK*															
SIVE	VERTICAL INSTANT LOCK* SUPERIOR STRENGTH SOLVENT															
ADHESIVE	7 7 7 7															

*Always make sure at least one surface is porous. Always test in a small area. Check product label for interior/exterior use.

VERTICAL INSTANT LOCK



Features

- ► Holds strong in under 5 seconds
- ► High temperature compatible
- ▶ VOC compliant
- Requires a caulking gun with a minimum 14:1 thrust ratio.
- ► Instantly locks building materials in place ►
- ► Low odor

- ► Interior/exterior applications
- ► Repositionable for 10 minutes
- ► Quick curing & non-corrosive
- V-notch nozzle—perfect application every time
- ► Coverage: 210 linear inches
- ▶ 12 month shelf life

Application

- ► Natural Stone
- ► Manufactured Stone
- ► Brick, Block & Pavers
- ► Metals/Wood
- ► Glass & Ceramic Tile
- Veneers
- Dry Stack
- Masonry
- Outdoor Kitchens

SRW Vertical Instant Lock Adhesive									
PART #	SIZE	AMT PER CTN	QUANTITY						
AVIL 10**	9.5 OZ	12/CTN	64 CTNS/PLT						

SUPERIOR STRENGTH SOLVENT-BASED



Features

- VOC compliant option
- ► Superior strength & longevity
- ► Works on wet or frozen surfaces
- ► High temperature compatible
- ► Extrudes down to 10°F

- ► Interior/exterior applications
- ► Coverage:

1/4" Bead:10 oz 32 ft, 28 oz 89 ft 3/8" Bead: 10 oz 14 ft, 28 oz 35 ft

▶ 18 month shelf life

Application

- ► Retaining Walls
- ► Pavers/Block
- ► Natural Stone
- Metals/Wood
- ► Firepits
- Works on most common landscaping & construction materials

SRW Superior Strength Solvent-Based Adhesive												
PART #	SIZE	AMT PER CTN	QUANTITY		PART #	SIZE	AMT PER CTN	QUANTITY				
A 10	10 OZ	12/CTN	64 CTNS/PLT		A 28	28 OZ	12/CTN	44 CTNS/PLT				
SRW Superior Strength Solvent-Based Adhesive VOC												
SRW Superior Streng	th Solvent-Based	Adhesive VO										
SRW Superior Streng	th Solvent-Based	Adhesive VOC	QUANTITY		PART #	SIZE	AMT PER CTN	QUANTITY				



DON'T FORGET CAULKING GUNS!

We offer three types of caulking guns, available in 10 oz (295 ml) & 28 oz (828 ml) sizes. Pg 60







RAPID-SET POLYURETHANE





Features

- ▶ VOC compliant
- ► Fastest set-up time on the market
- ► Designed for construction & landscape projects
- ► Suitable for dry or damp surfaces
- ► High temperature compatible

Application

- ► Retaining Walls
- ► Pavers/Concrete
- ► Pool Copings
- ► Foam/VinyI/PVC
- Firepits
- ▶ Brick
- ► Metals/Wood
- Natural Stone

- ► Interior/exterior applications
- ► Premium, long-lasting strength
- ► Coverage:

1/4" Bead:10 oz. 32 ft, 28 oz. 89 ft 3/8" Bead: 10 oz. 14 ft, 28 oz. 35 ft

▶ 12 month shelf life

- ► Non-porous Substrates
- Works on most common landscaping & construction materials

- 1	SRW Rapid-Set Polyu	rethane Adhesive						
	PART #	SIZE	AMT PER CTN	QUANTITY	PART #	SIZE	AMT PER CTN	QUANTITY
	APU 10	10 OZ	12/CTN	64 CTNS/PLT	APU 28	28 OZ	12/CTN	44 CTNS/PLT

SF-8™ ADHESIVE

NEW



Features

- ► Fastest set-up time on the market
- ► Designed for construction & landscape projects
- ► Suitable for dry or damp surfaces
- ► High temperature compatible
- ► Interior/exterior applications
- ► Premium, long-lasting strength
- ► Coverage: 3/8" bead for 600 linear ft
- ▶ 12 month shelf life

APPLICATION PATTERNS FOR OPTIMAL MOISTURE DRAINAGE*

Application

- Retaining Walls
- Pavers
- ▶ Concrete
- ▶ Natural Stone
- ► Brick
- ► Porcelain
- ► Steel/Metal
- ► Aluminum
- ► VinyI/PVC
- ► Wood/Plywood
- ► Composite Materials

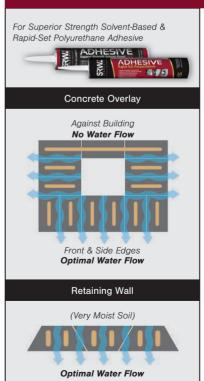
For Vertical Instant

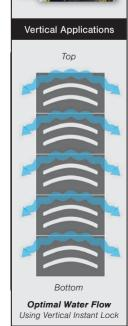
Lock Adhesive

Drywall

PART #	SIZE	AMT PER CTN	QUANTITY					
ASF8	24 OZ	12/CTN	84 CTNS/PLT					
SF-8 [™] Dispenser Gun								
PART #		QUANTITY						
SF8G	1/BOX							
SF-8™ Cleaner								
PART #	SIZE	AMT PER CTN	QUANTITY					
CSF8	16 OZ	12/CTN	84 CTNS/PLT					














Always test a small area. Check product label for interior/exterior use. Refer to surface material manufacturer's recommendations on whether or not to seal.

	SRVA® PRODUCTS SPECS/ACCESSORIES	COVERAGE up to sf	WATER BASED	SOLVENT BASED	PIGMENTED	SLIT FOAM ROLLER	SLIT FOAM ROLLER X-TREME	SLIP RESIST COMPATIBLE	HEAVY-DUTY Construction Sprayer	SEALER CATEGORY
	PS PENETRATING	200 SQ.FT/GAL								Ā
	LG LOW GLOSS	150 SQ.FT/GAL								PAVER SEAL
	HG HIGH GLOSS	150 SQ.FT/GAL								PAV
	PSX PENETRATING X-TREME	200 SQ.FT/GAL								¥
	LGX LOW GLOSS X-TREME	250 SQ.FT/GAL								M SE
82	HGX HIGH GLOSS X-TREME	250 SQ.FT/GAL								PREMIUM SEAL
SEALERS	DG DUAL GUARD	250 SQ.FT/GAL								E
띯										
	PRX PAVER RESTORE X-TREME	250 SQ.FT/GAL								
	SGX STAIN GUARD X-TREME	200 SQ.FT/GAL								귤
	JS JOINT STABILIZER	120 SQ.FT/GAL								TY SE
	CG COUNTER GUARD	75 \$Q.FT/QT								SPECIALTY SEAL
	S-PS PENETRATING	200 SQ.FT/GAL								SPI
	S-PSX PENETRATING X-TREME	200 SQ.FT/GAL								

Coverage may vary depending on surface and application. Refer to product label for full usage instructions.

PAVER SEAL™

PS PENETRATING



Features

- Water-based
- ► Covers up to 200 sq. ft. per gallon
- ► CARB Compliant
- ► Invisible/Natural-look finish
- ► Minimizes salt & freeze/thaw damage
- ► Interior/Exterior applications
- ► Makes paver maintenance easier
- ► See chart on page 16

Application

- ► Concrete Pavers
- Clay Pavers
- ► Concrete Permeable Pavers

Paver Seal [™] PS Penet	rating						
PART #	SIZE	AMT PER CTN	QUANTITY	PART #	SIZE	AMT PER CTN	QUANTITY
SSPSPLUS CTN	1 GAL	4/CTN	36 CTNS/PLT	SSPSPLUS 5 GAL	5 GAL	1	36/PLT

LG LOW GLOSS



Features

- ► Water-based
- ► Covers up to 150 sq. ft. per gallon
- ► Low-gloss finish, color enhancing
- ► Stabilizes joint sand from washout, weeds & ants
- ► Minimizes salt & freeze/thaw damage
- Provides UV protection
- ► Interior/Exterior applications
- ► See chart on page 16

Application

► Concrete Pavers

Paver Seal [™] LG Low Gloss											
PART #	SIZE	AMT PER CTN	QUANTITY		PART #	SIZE	AMT PER CTN	QUANTITY			
SSPS CTN	1 GAL	4/CTN	36 CTNS/PLT		SSPS 5GAL	5 GAL	1	36/PLT			

HG HIGH GLOSS



Features

- Water-based
- ► Covers up to 150 sq. ft. per gallon
- ► High-gloss, wet-look finish
- ► Minimizes salt & freeze/thaw damage
- ► Provides UV protection

Stabilizes joint sand from washout, weeds & ants

- ► Color enhancing
- ► See chart on page 16

Application

► Concrete Pavers

Paver Seal [™] HG High	Paver Seal [™] HG High Gloss												
PART #	SIZE	AMT PER CTN	QUANTITY	PART #	SIZE	AMT PER CTN	QUANTITY						
SSPSPRO CTN	1 GAL	4/CTN	36 CTNS/PLT	SSPSPRO 5GAL	5 GAL	1	36/PLT						

PREMIUM SEAL™

PSX PENETRATING X-TREME



Features

- ▶ Water-based
- ► Covers up to 200 sq. ft. per gallon
- ► Invisible/Natural-look finish
- ► Ideal for high traffic areas
- ► Minimizes salt & freeze/thaw damage
- ► Interior/exterior applications
- ► See chart on page 16

Application

- ► Concrete Pavers
- Clay Pavers
- ► Concrete Permeable Pavers ► Block Retaining Walls
- Wetcast
- ▶ Manufactured Stone

Premium Seal [™] PSX Penetrating X-treme												
PART #	SIZE	AMT PER CTN	QUANTITY		PART #	SIZE	AMT PER CTN	QUANTITY				
SSPC PSX CTN	1 GAL	4/CTN	36 CTNS/PLT		SSPC PSX 5 GAL	5 GAL	1	36/PLT				

LGX LOW GLOSS X-TREME



Premium Seal™ LGX Low Gloss X-treme

Features

- Solvent-based
- ► Covers up to 250 sq. ft. per gallon
- ► Low-gloss finish
- ► High color enhancement
- ► Minimizes salt & freeze/thaw damage
- ► Provides UV protection
- ► Ideal for high traffic areas
- ► See chart on page 16

Application

- ► Concrete Pavers
- Wetcast
- Granite/Quartz
- ► Marble/Travertine
- ▶ Limestone
- ► Manufactured Stone

Stampeu	Concrete

PART #	SIZE	AMT PER CTN	QUANTITY		PART #	SIZE	AMT PER CTN	QUANTITY				
SSPC LGX CTN	1 GAL	4/CTN	36 CTNS/PLT		SSPC LGX 5GAL	5 GAL	1	36/PLT				
Premium Seal [™] LGX VOC Low Gloss X-treme												
PART #	SIZE	AMT PER CTN	QUANTITY		PART #	SIZE	AMT PER CTN	QUANTITY				
SSPC LGX VOC CTN	1 GAL	4/CTN	36 CTNS/PLT		SSPC LGX VOC 5GAL	5 GAL	1	36/PLT				

HGX HIGH GLOSS X-TREME



Features

- Solvent-based
- ► Covers up to 250 sq. ft. per gallon
- ► High-gloss, wet-look finish
- ► Minimizes salt & freeze/thaw damage
- ► Provides UV protection
- ► Ideal for high traffic areas
- Color enhancing
- ► See chart on page 16

Application

- ► Concrete Pavers
- ► Wetcast
- ▶ Granite/Quartz
- ► Marble/Travertine
- ► Limestone
- Manufactured Stone

•	Stamped	Concre	te

Premium Seal [™] HGX High Gloss X-treme													
PART #	SIZE	AMT PER CTN	QUANTITY		PART #	SIZE	AMT PER CTN	QUANTITY					
SSPC HGX CTN	1 GAL	4/CTN	36 CTNS/PLT		SSPC HGX 5GAL	5 GAL	1	36/PLT					
Premium Seal™ HGX \	Premium Seal [™] HGX VOC High Gloss X-treme												
PART #	SIZE	AMT PER CTN	QUANTITY		PART #	SIZE	AMT PER CTN	QUANTITY					
SSPC HGX VOC CTN	1 GAL	4/CTN	36 CTNS/PLT		SSPC HGX VOC 5GAL	5 GAL	1	36/PLT					

DG DUAL GUARD



Features

- Solvent-based
- ► Covers up to 250 sq. ft. per gallon
- ► High-gloss, wet-look finish
- ► Minimizes salt & freeze/thaw damage
- Provides UV protection
- ► Ideal for high traffic areas
- Color enhancing
- ► See chart on page 16

Application

- ► Concrete Pavers
- ▶ Wetcast
- ▶ Granite/Quartz
- ▶ Marble/Travertine
- ► Limestone
- ► Block Retaining Wall
- ► Manufactured Stone
- ► Stamped Concrete

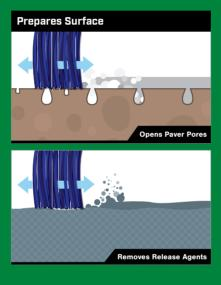
Premium Seal™ DG Du	ual Guard												
PART #	SIZE		QUANTITY		PART #	SIZE	AMT PER CTN	QUANTITY					
SSDG CTN	1 GAL		36 CTNS/PLT		SSDG 5GAL	5 GAL	1	36/PLT					
Premium Seal™ DG Du	Premium Seal [™] DG Dual Guard VOC												
PART #	SIZE	AMT PER CTN	QUANTITY		PART #	SIZE	AMT PER CTN	QUANTITY					
SSDG VOC CTN	1 GAL	4/CTN	36 CTNS/PLT		SSDG VOC 5GAL	5 GAL	1	36/PLT					

Clean Before Sealing for the Best Bond

Removing all surface stains is essential to getting the best looking seal. If needed, start by using Specialty **Cleaners**[™] to remove specific issues. Whether or not you use Specialty Cleaners™ SRW always recommends the use of **General Purpose**[™] cleaners prior to sealing a project.











Sealer Accessories



SLIT FOAM ROLLERS

SRW Slit Foam Rollers are a must-use product when sealing. They help ensure even application. Don't get caught without one on your next project. pg 56

SPRAYER

To accompany our high-quality sealers we also offer a sealer sprayer to get the job done right! We're your one-stop-shop. pg 56



SR SLIP-RESIST™

SR Slip-Resist[™] is a slip-resistant polypropylene particle mixture that can be added to film-forming sealers to create a textured surface, improving slip resistance. Great around pools! pg 56

SPECIALTY SEAL™

PRX PAVER RESTORE X-TREME™



Features

- ► Solvent-based
- ► Covers up to 250 sq. ft. per gallon
- Restores faded pavers with color reviving technology
- ► Adds rich color to older pavers
- ► High gloss, wet look, restoring pigmented sealer
- ► Highly durable, long lasting protection for extreme conditions
- ► See chart on page 16

Application

- ► Concrete Pavers
- ▶ Granite/Quartz
- ► Marble/Travertine
- ► Limestone
- Exposed Aggregate Concrete

Specialty Seal [™] PRX	Paver Restore X-t	reme™								
PART #	SIZE	AMT PER CTN	QUANTITY		PART #	SIZE	AMT PER CTN	QUANTITY		
SSPC PRX CTN	1 GAL	4/CTN	36 CTNS/PLT		SSPC PRX 5GAL	5 GAL	1	36/PLT		
Specialty Seal [™] PRX VOC Paver Restore X-treme [™]										
PART #	SIZE	AMT PER CTN QUANTITY	QUANTITY		PART #	SIZE	AMT PER CTN	QUANTITY		
SSPC PRX VOC CTN	PRX VOC CTN 1 GAL 4/CTN 36 CTNS/PLT		SSPC PRX VOC 5GAL	5 GAL	1	36/PLT				

SGX STAIN GUARD X-TREME™



Features

- Water-based
- ► Covers up to 200 sq. ft. per gallon
- Protects against stains from chemicals, grease & oil
- ► Minimizes salt & freeze/thaw damage
- ► Invisible/Natural-look finish
- ► Ideal for driveways & commercial applications
- ► See chart on page 16

Application

- ► Concrete Pavers
- ► Clay Pavers
- ▶ Wetcast
- ► Block Retaining Wall

Specialty Seal™ SGX Stain Guard X-treme™												
PART #	SIZE	AMT PER CTN	QUANTITY		PART #	SIZE	AMT PER CTN	QUANTITY				
SSPC SGX CTN	1 GAL	4/CTN	36 CTNS/PLT		SSPC SGX 5GAL	5 GAL	1	36/PLT				

JS JOINT STABILIZER™



Features

- ► Water-based
- ► Seals & stabilizes standard joints: Covers up to 80 -120 sq. ft. per gallon
- ► Cured polymeric sand: Covers up to 125 sq. ft. per gallon
- ▶ Joint widths up to ¾"
- ▶ 2-in-1: seals surface & stabilizes joints
- ► Eliminates joint washout
- ► Reduces weeds & ant infestation
- ► Natural-look/matte finish
- ► Resists moss, mold & mildew growth
- Residential & commercial
- ► See chart on page 16

Application

► Concrete Pavers

Clay Pavers

Wetcast

Specialty Seal [™] JS Jo	oint Stabilizer [™]						
PART #	SIZE	AMT PER CTN	QUANTITY	PART #	SIZE	AMT PER CTN	QUANTITY
SSJS CTN	1 GAL	4/CTN	36 CTNS/PLT	SSJS 5GAL	5 GAL	1	36/PLT



Features

- ► Solvent-based
- ► Covers up to 75 sq. ft. per quart
- ► Invisible/Natural-look finish
- ► Dirty oil wipes right off
- Protects surfaces from staining do to water, oils, grease, wine, coffee, foods & more
- ► See chart on page 16

Application

- ▶ Wetcast
- Granite/Quartz
- Marble/Travertine
- Limestone
- ► Manufactured Stone
- ▶ Bluestone/Sandstone
- Block Retaining Wall

Specialty Seal™ CG Counter Guard™							
PART #	SIZE	AMT PER CTN					
SSCG CTN QT4	1 QT	4/CTN					

S-PS PENETRATING



Features

- ► Solvent-based
- ► Covers up to 200 sq. ft. per gallon
- ► Invisible/natural-look finish
- ► Protects surface from staining
- ► Ideal for outdoor applications
- ► Minimizes salt & freeze/thaw damage
- ► See chart on page 16

Application

- Granite/QuartzMarble/Travertine
- ► Limestone
- ► Bluestone/Sandstone
- ► Manufactured Stone
- PART # SIZE AMT PER CTN QUANTITY

 STONE S-PS CTN 1 GAL 4/CTN 36 CTNS/PLT STONE S-PS 5GAL 5 GAL 1 36/PLT

 Specialty Seal™ S-PS VOC Penetrating

Specialty Seal® S-PS VOC Penetrating										
PART #	SIZE	AMT PER CTN	QUANTITY	PART #	SIZE	AMT PER CTN	QUANTITY			
STONE S-PS VOC CTN	1 GAL	4/CTN	36 CTNS/PLT	STONE S-PS VOC 5GAL	5 GAL	1	36/PLT			

S-PSX PENETRATING X-TREME



Features

- ► Solvent-based
- ► Covers up to 200 sq. ft. per gallon
- ► Stain preventer technology
- ► Invisible/Natural-look finish
- Recommended for high traffic walkways & commercial applications
- ► See chart on page 16

Application

- Granite/Quartz
- ► Marble/Travertine
- ► Limestone

Bluestone/Sandstone

Manufactured Stone

 Specialty Seal™ S-PSX Penetrating X-treme

 PART #
 SIZE
 AMT PER CTN
 QUANTITY

 STONE S-PSX CTN
 1 GAL
 4/CTN
 36 CTNS/PLT

	PART #	SIZE	AMT PER CTN	QUANTITY
]	STONE S-PSX 5GAL	5 GAL	1	36/PLT



PRIOR TO SEALING A SURFACE

Whether using a penetrating sealer or a film forming sealer, SRW strongly recommends a **two** person step application.

PERSON ONE: Spray the sealer to ensure an even coat.



PERSON TWO: Roll the surface with one of our select foam rollers to ensure sealer is evenly distributed & does not pool in the joints or texture of the material in which it is applied.



Ş	STATE APPLICATION	CONCRETE PAVERS	GLAY PAVERS	CONCRETE PERMEABLE PAVERS	WETCAST	GRANITE/QUARTZ	MARBLE/TRAVERTINE	LIMESTONE	BLUESTONE/ Sandstone	BLOCK Retaining Walls	MANUFACTURED STONE	STAMPED CONGRETE	CLEANER CATEGORY
	PW PAVER WASH												RAL
	DW DUAL WASH												GENERAL CLEAN
	EF EFFLORESCENCE												
ERS	M³C MOLD, MOSS & MILDEW												
CLEANERS	CDX CLEANER DEGREASER X-TREME												SPECIALTY CLEAN
5	RE RUST ELIMINATOR												ALTY (
	OC ORGANIC STAIN CLEANER												SPECI/
	XY XYLENE SOLVENT												
	SS SEALER STRIPPER												

Always test a small area. Check product label for interior/exterior use. Refer to surface material manufacturer's recommendations on whether or not to seal.

GENERAL CLEAN

PW PAVER WASH



Features

- ► Covers up to 200 sq. ft. per gallon
- Opens surface pores for optimal bond with sealer
- ► Removes polyhaze, efflorescence & ground-in dirt
- ► Restores original paver color
- Contains no muriatic acid or hydrochloric acid
- ► See chart on page 23

Application

- ► Concrete Pavers
- ► Clay Pavers
- ► Block Retaining Wall

Paver Clean™ PW Pav	er Wash						
PART #	SIZE	AMT PER CTN	QUANTITY	PART #	SIZE	AMT PER CTN	QUANTITY
SSPW CTN	1 GAL	4/CTN	36 CTNS/PLT	SSPW 5GAL	5 GAL	1	36/PLT

DW DUAL WASH™



Features

- ► Covers up to 200 sq. ft. per gallon
- ► Contains no acid
- ► Removes ground-in dirt, light grease & oil ► See chart on page 23
- ► Easy-to-use, concentrated solution

Application

- ▶ Wetcast
- ► Marble/Travertine
- ► Bluestone/Sandstone

- ▶ Granite/Quartz
- ▶ Limestone

ı	DW Dual Wash™							
	PART #	SIZE	AMT PER CTN	QUANTITY	PART #	SIZE	AMT PER CTN	QUANTITY
	SSDW CTN	1 GAL	4/CTN	36 CTNS/PLT	SSDW 5GAL	5 GAL	1	36/PLT



REMOVING GREASE STAINS

The grease stain seen on page 22 can be easily fixed with the use of CDX & a pressure washer.

SPECIALTY CLEAN™

EF EFFLORESCENCE REMOVER



Features

- ► Covers up to 200 sq. ft. per gallon
- ► Dissolves mineral deposits (efflorescence)
- ► Restores original surface color
- Contains no muriatic acid or hydrochloric acid
- ► Ready to use—no diluting needed
- ► See chart on page 23

Application

- ▶ Concrete Pavers
- Clav Pavers
- ► Block Retaining Wall

Specialty Clean™ EF Efflorescence Remover									
PART #	SIZE	AMT PER CTN	QUANTITY		PART #	SIZE	AMT PER CTN	QUANTITY	
SSE CTN	1 GAL	4/CTN	36 CTNS/PLT		SSE 5GAL	5 GAL	1	36/PLT	

MC MOLD, MOSS & MILDEW CLEANER



Features

- ► Covers up to 2,200 sq. ft. per gallon of concentrate
- ▶ Breaks down mold, moss, mildew, lichen & algae
- ► Non-acidic, no-bleach formula
- ▶ No pressure washing, scrubbing or rinsing
- ► See chart on page 23

Application

- ► Concrete Pavers
- Clay Pavers
- ► Concrete Permeable Pavers ► Limestone
- ▶ Wetcast
- ▶ Granite/Quartz
- ▶ Marble/Travertine

- ► Bluestone/Sandstone
- ► Block Retaining Wall
- ► Manufactured Stone
- ► Stamped Concrete

Specialty Clean™ MC Mold, Moss & Mildew Cleaner							
PART #	SIZE	QUANTITY		PART #	SIZE	AMT PER CTN	QUANTITY
SSMC CTN QT4	1 QT	4/CTN		SSMC CTN GAL4	1 GAL	4/CTN	36 CTNS/PLT

CDX CLEANER & DEGREASER X-TREME



Features

- Coverage varies, spot treat as needed
- ► Fast-acting concentrated formula
- ► Rinses clean with water
- ► Removes Oil, Grease, Tar, Gum, Rubber, & Paint
- ► See chart on page 23

Application

- ▶ Concrete Pavers
- Clay Pavers
- ► Concrete Permeable Pavers ► Limestone
- ▶ Wetcast
- ▶ Granite/Quartz
- ► Marble/Travertine

► Bluestone/Sandstone

- ► Block Retaining Wall Manufactured Stone

Specialty Clean™ CDX Cleaner & Degreaser X-treme PART # SIZE QUANTITY SSCDX CTN 4 1 QT 4/CTN



USING A PRESSURE WASHER TO REMOVE STAINS

When using CDX or OC pressure washer nozzle should start 6" away from the surface & move down until you see that stain being removed.

Typically, you will find that the most effective distance ends up being 1-1.5" from the surface. A 15 degree nozzle (yellow) will work best.

E RUST ELIMINATOR



Features

- ► Coverage varies, spot treat as needed
- ► Removes rust & hard water stains
- ► Rinses clean with water
- ► Heavy-duty concentrated formula
- ► See chart on page 23

Application

- ► Concrete Pavers
- ► Clay Pavers
- ▶ Granite/Quartz

► Bluestone/Sandstone

► Block Retaining Wall

Specialty Clean™ RE F	lust Eliminator	
PART #	SIZE	QUANTITY
SSRE CTN 4	1 QT	4/CTN

OC ORGANIC STAIN CLEANER



Features

- ► Breaks down organic stains from leaves, wood tannins, pine needles, acorns, fruit, wine, etc.
- Coverage varies, spot treat as needed
- ► Rinses clean with water
- ► See chart on page 23

Application

- ▶ Concrete Pavers
- Clay Pavers
- ▶ Wetcast
- ▶ Granite/Quartz
- ► Marble/Travertine
- ► Limestone
- ► Bluestone/Sandstone
- ► Block Retaining Wall
- ► Manufactured Stone

Specialty Clean [™] OC Organic Stain Cleaner							
PART #	SIZE	QUANTITY					
SSOC 2LB CTN 4	2 LBS	4/CTN					

XY XYLENE SOLVENT



Features

- ► Covers up to 200 sq. ft. per gallon
- ► Fast-acting solvent
- ► Aids in cleanup of tools
- ► Removes unwanted overspray
- ► Thins & dissolves acrylic sealers
- Removes trapped moisture in most film-forming sealers
- ► See chart on page 23

Application

- ► Concrete Pavers
- ▶ Wetcast
- ► Granite/Quartz
- Marble/Travertine
- Limestone
- ► Manufactured Stone ► Stamped Concrete
- ► Block Retaining Wall

Specialty Clean™ XY Xylene Solvent									
PART #	SIZE	AMT PER CTN	QUANTITY						
SSS XY CTN	1 GAL	4/CTN	36 CTNS/PLT						

	PART #	SIZE	AMT PER CTN	QUANTITY
	SSS XY 5	5 GAL	1	36/PLT

SS SEALER STRIPPER



Features

- ► Covers up to 200 sq. ft. per gallon
- ► Industrial strength
- ► Graffiti/Dry Fog Paints
- ► Tile/Carpet Adhesive

- ▶ Biodegradable
- ► Aids in removal of sealing & curing compounds
- ► See chart on page 23

Application

▶ Wetcast

- ► Concrete Pavers
- ► Clay Pavers
- ▶ Granite/Quartz
 - ► Marble/Travertine
- ► Bluestone/Sandstone ▶ Block Retaining Wall
- ► Limestone

Specialty Clean™ SS	Sealer Stripper						
PART #	SIZE	AMT PER CTN	QUANTITY	PART #	SIZE	AMT PER CTN	QUANTITY
SSS STRIPPER CTN	1 GAL	4/CTN	36 CTNS/PLT	SSS STRIPPER 5	5 GAL	1	36/PLT

LANDSCAPE FABRICS

OVER 40 GEOTEXTILE OPTIONS!

Ensure the long-term performance of your landscape work with SRW geotextiles. We have versatile fabric for any job including general & premium landscape, weed control, stabilization/separation, drainage & filtration & heavy duty erosion control.

FABRIC

GENERAL LANDSCAPING • SPUNBOND



Features

- ▶ 10 20 year fabric grade options
- ► Most popular fabric line
- ► Excellent water flow/permittivity
- ► Easy to cut, easy to use
- ► Puncture & tear resistant
- ▶ Weed control
- ► Commercial grade
- ► Strength & versatility

Application

- ► Behind Retaining Walls
- ► Gardens/Planters
- ► General Landscaping

► French Drains/Drainfields

SB2 • 20 Year • 300 roll color coding green					
PART #	SIZE	SQ YDS/ROLL	QUANTITY		
FSB2 03025	3´x25´	8.33	62/CTN		
FSB2 03050	3′x50′	16.67	34/CTN		
FSB2 03100	3′x100′	33.33	18/CTN		
FSB2 03300	3′x300′	100.00	42/PLT		
FSB2 04025	4´x25´	11.11	62/CTN		
FSB2 04050	4´x50´	22.22	34/CTN		

PART #	SIZE	SQ YDS/ROLL	QUANTITY
FSB2 04100	4′x100′	44.44	18/CTN
FSB2 04300	4´x300´	133.33	42/PLT
FSB2 06100	6′x100′	66.67	30/PLT
FSB2 06300	6´x300´	200.00	30/PLT
FSB2 12300	12´x300´	400.00	4/BNDL
FSB2 06300	6′x300′	200.00	30/PLT

SB3 • 20 Year • 300' roll color coding yellow					
PART #	SIZE	SQ YDS/ROLL	QUANTITY		
FSB3 03025	3´x25´	8.33	45/CTN		
FSB3 03050	3´x50´	16.67	24/CTN		
FSB3 03100	3′x100′	33.33	12/CTN		
FSB3 03300	3′x300′	100.00	30/PLT		
FSB3 04025	4´x25´	11.11	45/CTN		
FSB3 04050	4´x50´	22.22	24/CTN		

PART #	SIZE	SQ YDS/ROLL	QUANTITY
17411 "	OIZE	OQ IDO/IIOLL	QO/MITTI
FSB3 04100	4′x100′	44.44	12/CTN
FSB3 04300	4´x300´	133.33	30/PLT
FSB3 06100	6′x100′	66.67	32/PLT
FSB3 06300	6´x300´	200.00	30/PLT
FSB3 08300	8 ´x300 ´	266.67	4/BNDL
FSB3 12300	12′x300′	400.00	4/BNDL

Silver • 10 Year			
PART #	SIZE	SQ YDS/ROLL	QUANTITY
FSSBS 03050	3´x50´	16.67	22/CTN
FSSBS 03100	3′x100′	33.33	10/CTN
FSSBS 03300	3′x300′	100.00	30/PLT
FSSBS 04050	4´x50´	22.22	22/CTN

PART #	SIZE	SQ YDS/ROLL	QUANTITY
FSSBS 04100	4´x100´	44.44	10/CTN
FSSBS 04300	4´x300´	133.33	30/PLT
FSSBS 06100	6′x100′	66.67	32/PLT
FSSBS 06300	6′x300′	200.00	30/PLT

Silver Elite • 20 Year			
PART #	SIZE	SQ YDS/ROLL	QUANTITY
FSSBE 03050	3´x50´	16.67	22/CTN
FSSBE 03100	3′x100′	33.33	10/CTN
FSSBE 03300	3′x300′	100.00	30/PLT
FSSBE 04050	4´x50´	22.22	22/CTN
FSSBE 04100	4′x100′	44.44	10/CTN
FSSBE 04300	4′x300′	133.33	30/PLT

PART #	SIZE	SQ YDS/ROLL	QUANTITY
FSSBE 06100	6′x100′	66.67	32/PLT
FSSBE 06300	6´x300´	200.00	30/PLT
FSSBE 09300	9′x300′	300.00	4/BNDL
FSSBE 12300	12´x300´	400.00	4/BNDL
FSSBE 15300	15´x300´	500.00	4/BNDL





Features

- ▶ 15 30 year fabric grade options
- ► Highest quality fabric
- Creates a weed barrier
- ► Allows air, water & nutrients to pass through
- ► Promotes healthy plants by reducing weed growth

Application

- ▶ Underlayment for Mulch → Gardens & Landscapes & Decorative Rock
- Separation

Residential • PS1.5 • 15 Year					
PART #	SIZE	SQ YDS/ROLL	QUANTITY		
FPS1.5 03050	3′x50′	16.67	26/CTN		
FPS1.5 03100	3′x100′	33.33	14/CTN		

PART #	SIZE	SQ YDS/ROLL	QUANTITY
FPS1.5 03300	3´x300´	100.00	42/PLT

Contractor • PS2 • 20 Year • 300' roll color coding white					
PART #	SIZE	SQ YDS/ROLL	QUANTITY		
FPS2 03050	3´x50´	16.67	23/CTN		
FPS2 03100	3′x100′	33.33	12/CTN		
FPS2 03300	3′x300′	100.00	30/PLT		
FPS2 04050	4´x50´	22.22	23/CTN		
FPS2 04100	4′x100′	44.44	12/CTN		

PART #	SIZE	SQ YDS/ROLL	QUANTITY
FPS2 04300	4´x300´	133.33	30/PLT
FPS2 06100	6′x100′	66.67	32/PLT
FPS2 06300	6′x300′	200.00	20/PLT
FPS2 08300	8′x300′	266.67	4/BNDL

Professional • PS3 • 30 Year • 300 roll color coding tan						
PART #	SIZE	SQ YDS/ROLL	QUANTITY			
FPS3 03050	3´x50´	16.67	18/CTN			
FPS3 03100	3′x100′	33.33	9/CTN			
FPS3 03300	3′x300′	100.00	30/PLT			
FPS3 04050	4´x50´	22.22	18/CTN			
FPS3 04100	4′x100′	44.44	9/CTN			

PART #	SIZE	SQ YDS/ROLL	QUANTITY
FPS3 04300	4´x300´	133.33	30/PLT
FPS3 06100	6′x100′	66.67	35/PLT
FPS3 06300	6′x300′	200.00	20/PLT
FPS3 08300	8′x300′	266.67	4/BNDL
FPS3 12300	12´x300´	400.00	4/BNDL











NWA 4 x 300

GENERAL LANDSCAPING

PRIMARY USE -

Under Rock/Mulch **Planters** French Drains **Drainfields**

- BENEFITS -Water Flow Easy to cut & install **Puncture Resistant** High Strength Permeable for Water & Nutrients

WEED CONTROL

POLYSPUN

- PRIMARY USE

Weed Control Under Rock/Mulch

BENEFITS -

Weed Barrier Easy to Install Permeable for Water & Nutrients

PREMIUM LANDSCAPE

Landscape Beds **Patios**

Non-Woven Permeability* Planting Stripes **Weed Control**

& Nutrients'

STABILIZATION & SEPARATION

PRIMARY USE -

All Paver Projects Roads **Driveways** Retaining Wall Base

- BENEFITS -

High Strength **Project Longevity Puncture Resistant** Reduce Base Material Won't Rot or Mildew High Water Flow*

> *Only applies to Permeable 350 Fabric

EROSION CONTROL

NON-WOVEN

PRIMARY USE

Heavy Rip-Rap **Boulder Retaining Walls**

- BENEFITS -

High Strength **High Water Flow** Won't Rot or Mildew Prevents Soil Erosion Stabilization/Separation

QUANTITY

4/BNDL 4/BNDL

QUANTITY 30/PLT 3/BNDL 3/BNDL 3/BNDL

PREMIUM LANDSCAPE • PRO PLUS & GROUND COVER



Features

- ► Strength of a woven, permittivity of a non-woven
- ► Ground cover has highest UV protection ► Retains moisture for plant health
- ► Colored planting stripes make spacing quick & easy
- - ▶ Weed control

Application

- ► Soil/Landscape Stabilization
- ► Weed Barrier Under Landscape Beds, Gardens, Decks, Patios & Sidewalks

Pro Plus IV • Large ro	Pro Plus IV • Large roll color coding orange									
PART #	SIZE	SQ YDS/ROLL	QUANTITY		PART #	SIZE	SQ YDS/ROLL	QUANTITY		
FPP1V 03025	3´x25´	8.33	34/CTN		FPP1V 04100	4′x100′	44.44	8/CTN		
FPP1V 03050	3´x50´	16.67	15/CTN		FPP1V 04250	4´x250´	111.11	20/PLT		
FPP1V 03100	3′x100′	33.33	8/CTN		FPP1V 06100	6′x100′	66.67	35/PLT		
FPP1V 03250	3´x250´	83.33	20/PLT		FPP1V 06250	6´x250´	166.66	20/PLT		
FPP1V 04050	4´x50´	22.22	15/CTN		FPP1V 12250	12´x250´	333.33	4/BNDL		

Pro Plus V • Folded							
PART #	SIZE	SQ YDS/ROLL	QUANTITY	PART #	SIZE	SQ YDS/ROLL	QUANTITY
FPPV 08250F	8′x250′	222.22	9/PLT - 4/BNDL	FPPV 12250F	12´x250´	333.33	4/BNDL

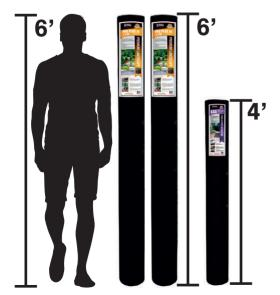
Pro Plus V • Large roll color coding blue											
PART #	SIZE	SQ YDS/ROLL	QUANTITY		PART #	SIZE	SQ YDS/ROLL				
FPPV 03250	3′x250′	83.33	20/PLT		FPPV 06250	6´x250´	166.66				
FPPV 04250	4′x250′	111.11	20/PLT		FPPV 08250	8′x250′	222.22				
FPPV 05250	5′x250′	138.89	20/PLT		FPPV 12250	12´x250´	333.33				

GC3 • Ground Cover • Folded								
PART #	SIZE	SQ YDS/ROLL	QUANTITY					
FGC3 12300F	12′x300′	400.00	4/BNDL					

GC3 • Ground Cover							
PART #	SIZE	SQ YDS/ROLL	QUANTITY	PART #	SIZE	SQ YDS/ROLL	
FGC3 03050	3´x50´	16.67	30/CTN	FGC3 06300	6′x300′	200.00	
FGC3 03100	3′x100′	33.33	15/CTN	FGC3 10300	10′x300′	333.33	
FGC3 03300	3′x300′	100.00	42/PLT	FGC3 12300	12´x300´	400.00	
FGC3 04300	4´x300´	133.33	42/PLT	FGC3 15300	15´x300´	500.00	
FGC3 06100	6′x100′	66.67	30/PLT				

GC Pro • Ground Cover • Large roll color coding purple									
PART #	SIZE	SQ YDS/ROLL	QUANTITY		PART #	SIZE	SQ YDS/ROLL	QUANTITY	
FGCPRO 03300	3′x300′	100.00	30/PLT]	FGCPRO 10300	10′x300′	333.33	3/BNDL	
FGCPRO 04300	4′x300′	133.33	30/PLT		FGCPRO 12300	12´x300´	400.00	3/BNDL	
FGCPRO 06300	6′x300′	200.00	30/PLT		FGCPRO 155300	15.5´x300´	516.66	3/BNDL	
FGCPRO 06500*	6′x500′	333.33	20/PLT						

^{*}Made To Order



These 12.5' & up rolls are folded before rolling for easier storage & display as smaller more compact rolls.







Features

- ► SS5 meets most DOT specs
- Convenient sizes: SS5 is available in folded widths
- Improves long-term performance of projects
- ► Excellent puncture & tear resistance
- SS5 can reduce amount of base materials needed
- Permeable 350 has high strength & great water flow

Application

- Stabilize standard & permeable paver projects
- Base reinforcement for roads, driveways & sidewalks
- SS5 works great in structural support for retaining wall base

Permeable 350 • 350 lb • Monofilament Woven						
PART #	SIZE	SQ YDS/ROLL	QUANTITY			
FPE350 0625100	6.25´x100´	69.44	30/PLT			
FPE350 0625300	6.25´x300´	208.33	20/PLT			

585

PART #	SIZE	SQ YDS/ROLL	L QUANTITY	
FPE350 125300	12.5´x300´	416.66	3/BNDL	

SS5 • 200 lb • Woven Slit Film • Folded						
PART #	SIZE	SQ YDS/ROLL	QUANTITY			
FSS5 125027	12.5´x27´	37.50	8/CTN			
FSS5 125054	12.5´x54´	75.00	30/PLT			
FSS5 125108 12.5 'x108 ' 150.00 20/PLT						


PART #	SIZE	SQ YDS/ROLL	QUANTITY
FSS5 1750515	17.5´x51.5´	100.00	20/PLT
FSS5 175103	17.5´x103´	200.00	16/PLT

SS5 • 200 lb • Woven Slit Film					
PART #	SIZE	SQ YDS/ROLL	QUANTITY		
FSS5 04050	4´x50´	22.22	20/CTN		
FSS5 04100	4´x100´	44.44	11/CTN		
FSS5 06050	6′x50′	33.33	1		
FSS5 06100	6′x100′	66.67	20/BNDL-80/PLT		

SQ YDS/ROLL QUANTITY PART # SIZE FSS5 06300 6′x300 200.00 16/PLT FCSS5 125432 12.5 ´x432 600.00 3/BNDL 15´x360 FCSS5 15360 600.00 3/BNDL FCSS5 175309 17.5 'x309 600.00 3/BNDL

*See SS6 on pg 31





DRAINAGE & FILTRATION • NON-WOVEN



Features

- ▶ Up to 6 oz. options
- ► Dimensionally stable
- ► Allows high water flow
- ► Soil separation for added stability
- ► High strength/dimensionally stable
- ► Promotes healthy vegetation
- ► Rot & mildew resistant

Application

15/CTN

42/PLT

- ► Drainage Protection
- ► General Landscape
- ► Filtration

► Erosion Control

► Stabilization/Separation

S3 • General Landscape & Filtration Fabric					
PART #	SIZE	SQ YDS/ROLL	QUANTITY		
FLS3 03025	3´x25´	8.33	26/CTN		
FLS3 03050	3´x50´	16.67	15/CTN		
FLS3 03100	3′x100′	33.33	42/PLT		
FLS3 03300	3′x300′	100.00	16/PLT		

22.22

44.44

PART #	SIZE SQ YDS/ROLL		QUANTITY	
FLS3 04300	4´x300´	133.33	16/PLT	
FLS3 06100	6′x100′	66.67	30/PLT	
FLS3 06300	6′x300′	200.00	12/PLT	
FLS3 09300	9´x300´	300.00	3/BNDL	
FLS3 12300	12´x300´	400.00	3/BNDL	

NW4 • Drainage & Filtration Fabric				
PART #	SIZE	SQ YDS/ROLL	QUANTITY	
FNW4 03100	3′x100′	33.33	42/PLT	
FNW4 03300	3′x300′	100.00	16/PLT	
FNW4 04100	4′x100′	44.44	42/PLT	
FNW4 04300	4´x300´	133.33	16/PLT	

4 'x50 '

4 'x100

PART #	SIZE	SQ YDS/ROLL	QUANTITY
FNW4 06100	6′x100′	66.67	24/PLT
FNW4 06300	6′x300′	200.00	12/PLT
FCNW4 125360	12.5 ´x360 ´	500.00	3/BNDL
FCNW4 15360	15′x360′	600.00	3/BNDL

NW4.5 • Drainage & Filtration Fabric					
PART #	SIZE	SQ YDS/ROLL	QUANTITY		
FNW4.5 03100	3′x100′	33.33	42/PLT		
FNW4.5 03300	3´x300´	100.00	16/PLT		
FNW4.5 04050	4´x50´	22.22	9/CTN		
FNW4.5 04100	4´x100´	44.44	42/PLT		
FNW4.5 04300	4´x300´	133.33	16/PLT		

PART #	SIZE	SQ YDS/ROLL	QUANTITY
FNW4.5 06100	6′x100′	66.67	24/PLT
FNW4.5 06300	6´x300´	200.00	12/PLT
FCNW4.5 125360	12.5 ´x360 ´	500.00	3/BNDL
FCNW4.5 15360	15´x360´	600.00	3/BNDL
FGNW4.5 15360	15 X36U	600.00	3/BINDL

NW6 • Drainage & Filtration Fabric					
PART #	SIZE	SQ YDS/ROLL	QUANTITY		
FNW6 06300	6′x300′	200.00	9/PLT		
FCNW6 10100	10′x100′	111.11	6/BNDL		
FCNW6 10300	10´x300´	333.33	3/BNDL		

PART #	SIZE	SQ YDS/ROLL	QUANTITY
FCNW6 125360	12.5 ´x360 ´	500.00	3/BNDL
FCNW6 15300	15´x300´	500.00	3/BNDL

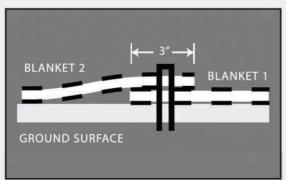


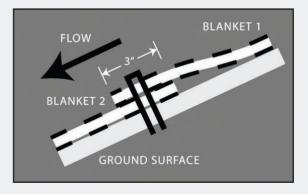
FLS3 04050

FLS3 04100

INSTALLING NON-WOVEN FABRIC

Make sure to overlap seams & use staples to hold fabric during installation.







FOR A FASTER INSTALLATION

Using an SRW Products staple setter can make fabric installation faster without having to bend over during install.

HEAVY DUTY EROSION CONTROL • NON-WOVEN

EC8

NW7



Features

- ▶ Up to 16 oz. options
- ► Heavy duty fabrics
- ► Allows high water flow
- ► Soil separation for added stability
- ► High strength/dimensionally stable
- ► Prevents soil erosion
- ► Rot & mildew resistant

Application

- ► Heavy Rip-Rap/Boulder ► Stabilization/Separation

Underlayment

► Erosion Control

SQ YDS/ROLL

500.00

500.00

SQ YDS/ROLL

500.00

QUANTITY

3/BNDL

3/BNDL

QUANTITY 3/BNDL

Retaining Walls


NW7 • Heavy Duty Erosion Control Fabric				
PART #	SIZE SQ YDS/ROLL QUANTIT			
FCNW7 15300	15´x300´	500.00	3/BNDL	

EC8 • Heavy Duty Erosion Control Fabric						
PART #	SIZE	SQ YDS/ROLL	QUANTITY	PART #	SIZE	
FEC8 06100	6′x100′	66.67	20/PLT	FCEC8 125360	12.5 ´x360 ´	
FEC8 06300	6´x300´	200.00	9/PLT	FCEC8 15300	15´x300´	
NW10 • Heavy Duty	NW10 • Heavy Duty Non-Woven					
PART #	SIZE	SQ YDS/ROLL	QUANTITY	PART #	SIZE	
FCNW10 125360	12.5´x360´	500.00	3/BNDL	FCNW10 15300	15´x300´	
NW12 • Heavy Duty Non-Woven						

NW 12 • Heavy Duty Non-woven								
PART #	SIZE	SQ YDS/ROLL	QUANTITY		PART #	SIZE	SQ YDS/ROLL	QUANTITY
FCNW12 125360	12.5 ´x360 ´	500.00	1		FCNW12 15300	15´x300´	500.00	1

NW16 • Heavy Duty Non-Woven							
PART #	SIZE	SQ YDS/ROLL	QUANTITY				
FCNW16 125360	12.5 ´x360 ´	500.00	1				
FCNW16 15150	15´x150´	250.00	1				

PART #	SIZE	SQ YDS/ROLL	QUANTITY
FCNW16 15300	15´x300´	500.00	1



GEOTEXTIL	E SPECIFIC	ATIONS		NON-WOVE	WOVEN	WOVEN FABRICS			
PROPERTIES	TEST	UNITS	NW4	NW4.5	NW6	EC8	SS 5	SS6	
Weight (typical)	D5261	oz/sq yd	4	4.5	6	8	4	6	
Grab Tensile Strength	D4632	lbs	100	120	160	205	200	315	
Grab Elongation	D4632	%	50	50	50	50	15	15	
Trap-Tear Strength	D4533	lbs	45	50	60	85	75	120	
CBR Puncture	D6241	lbs	300	340	410	535	700	900	
Water Flow Rate	D4491	gpm/ft²	140	135	110	95	5	4	
Permittivity	D4491	1/sec	2	1.7	1.5	1.4	.05	.05	
UV Resistance (500 hr)	D4355	%	70	70	70	70	70	70	
Apparent Opening Size	D4751	US Sieve	70	70	70	80	40	40	
Specifications current at the t	Specifications current at the time of printing. Call SRW Products 800-752-9326 for inquiries.								

CONSTRUCTION ROLLS · WOVEN

SS5 • 200 lb. • Woven Slit Film								
PART #	SIZE	SQ YDS/ROLL	QUANTITY		PART #	SIZE	SQ YDS/ROLL	QUANTITY
FCSS5 125432	12.5 ´x432 ´	600.00	3/BNDL		FCSS5 175309	17.5´x309´	600.00	3/BNDL
FCSS5 15360	15´x360´	600.00	3/BNDL					

SS6 • 315 lb. • Woven Slit Film								
PART #	SIZE	SQ YDS/ROLL	QUANTITY					
FCSS6 125360	12.5 ´x360 ´	500.00	3/BNDL					
FCSS6 15300	15´x300´	500.00	3/BNDL					

PART #	SIZE	SQ YDS/ROLL	QUANTITY		PART #	SIZE	SQ YDS/ROLL	QUANTITY
FCSS6 125360	12.5 ´x360 ´	500.00	3/BNDL		FCSS6 175258	17.5´x258´	500.00	3/BNDL
FCSS6 15300	15′x300′	500.00	3/BNDL]				

SRW 270HP • High Strength Woven • Direct Ship							
PART #	SIZE	SQ YDS/ROLL	QUANTITY				
FC270HP 15300	15´x300´	500.00	3/BNDL				

SRW 370HP • High Strength Woven • Direct Ship								
PART #	SIZE	SQ YDS/ROLL	QUANTITY					
FC370HP 15300	15´x300´	500.00	3/BNDL					

SRW 570HP • High Strength Woven • Direct Ship						
PART #	SIZE	SQ YDS/ROLL	QUANTITY			
FC570HP 15300	15´x300´	500.00	3/BNDL			

SRW MM402 • Monofilament • Direct Ship						
PART #	SQ YDS/ROLL	QUANTITY				
FC402MM 12300	12′x300′	400.00	3/BNDL			

SRW MM403 • Monofilament • Direct Ship							
PART #	SIZE	SQ YDS/ROLL	QUANTITY				
FC403MM 15300	15′x300′	500.00	3/BNDL				

1 0403WW 13300	13 3300	300.00	37 DINDL				
SRW MM700 • Monofilament • Direct Ship							
PART #	SIZE	SQ YDS/ROLL	QUANTITY				
FC700MM 12300	12´x300´	12´x300´ 400.00 3/BND					


Direct ship: Large rolls sizes are not in stock & will direct ship.



CONSTRUCTION ROLLS • NON-WOVEN

NW4 • Drainage & Fi	Itration Non-Wove	n							
PART #	SIZE	SQ YDS/ROLL	QUANTITY		PART #	SIZE	SQ YDS/ROLL	QUANTITY	
FCNW4 125360	12.5´x360´	500.00	3/BNDL		FCNW4 15360	15′x360′	600.00	3/BNDL	
NW4.5 • Drainage &	NW4.5 • Drainage & Filtration Non-Woven								
PART #	SIZE	SQ YDS/ROLL	QUANTITY		PART #	SIZE	SQ YDS/ROLL	QUANTITY	
FCNW4.5 125360	12.5´x360´	500.00	3/BNDL		FCNW4.5 15360	15´x360´	600.00	3/BNDL	
NW6 • Drainage & Fi	NW6 • Drainage & Filtration Non-Woven								
PART #	SIZE	SQ YDS/ROLL	QUANTITY		PART #	SIZE	SQ YDS/ROLL	QUANTITY	
FCNW6 125360	12.5´x360´	500.00	3/BNDL		FCNW6 15300	15´x300´	500.00	3/BNDL	
NW7 • Heavy Duty Erosion Control Non-Woven									
PART #	SIZE	SQ YDS/ROLL	QUANTITY						
FCNW7 15300	15´x300´	500.00	3/BNDL						
EC8 • Heavy Duty Erosion Control Non-Woven									
PART #	SIZE	SQ YDS/ROLL	QUANTITY		PART #	SIZE	SQ YDS/ROLL	QUANTITY	
FCEC8 125360	12.5´x360´	500.00	3/BNDL		FCEC8 15300	15´x300´	500.00	3/BNDL	
NW10 • Drainage & Filtration Non-Woven • Direct Ship									
PART #	SIZE	SQ YDS/ROLL	QUANTITY		PART #	SIZE	SQ YDS/ROLL	QUANTITY	
FCNW10 125360	12.5´x360´	500.00	3/BNDL		FCNW10 15300	15´x300´	500.00	3/BNDL	
NW12 • Heavy Duty	NW12 • Heavy Duty Non-Woven • Direct Ship								
PART #	SIZE	SQ YDS/ROLL	QUANTITY		PART #	SIZE	SQ YDS/ROLL	QUANTITY	
FCNW12 125360	12.5´x360´	500.00	3/BNDL		FCNW12 15300	15´x300´	500.00	3/BNDL	
NW16 • Heavy Duty	Non-Woven • Dire	ect Ship		_					
PART #	SIZE	SQ YDS/ROLL	QUANTITY		PART #	SIZE	SQ YDS/ROLL	QUANTITY	
FCNW16 125360	12.5´x360´	500.00	1		FCNW16 15300	15′x300′	500.00	1	
FCNW16 15150	15´x150´	250.00	1]					

Direct ship: Large rolls sizes are not in stock & will direct ship.





RETAINING WALL • GEOGRID

Features

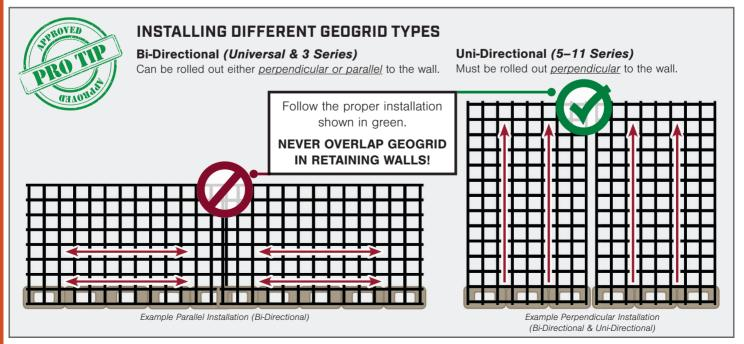
- Adds strength & longevity to retaining walls & steep slopes
- ► Easy-to-handle roll sizes
- ► Helps prevent premature wall failure
- Adds strength & longevity to retaining walls
- ► Provides excellent stress transfer

Application


- Retaining Walls
- ► Steep Slopes

The state of the s		+++					
Universal • Bi-Direct	ional • LTDS 68	8 • Walls up to	6´				
PART #	SIZE	SQ YDS/ROLL	QUANTITY	PART #	SIZE	SQ YDS/ROLL	QUANTITY
GSRW U350	3´x50´	16.67	10/CTN	GSRW U450	4´x50´	22.22	10/CTN
GSRW U445	4´x45´	20.00	20/CTN	GSRW U650	6 x50 °	33.33	40/PLT
Series • Bi-Direction	onal • LTDS 116	1 • Walls up to	10 ⁻				
PART #	SIZE	SQ YDS/ROLL	QUANTITY	PART #	SIZE	SQ YDS/ROLL	QUANTITY
GSRW 3450	4 ´x50 ´	22.22	9/CTN	GSRW 3615	6 x150	100.00	30/PLT
GSRW 365	6 x50 °	33.33	80/PLT	GSRW 31215	12 x150	200.00	3/BNDL
Series • Uni-Direct	tional • LTDS 20	64					
PART #	SIZE	SQ YDS/ROLL	QUANTITY	PART #	SIZE	SQ YDS/ROLL	QUANTITY
GSRW 565	6 x50 °	33.33	35/PLT	GSRW 51215	12 [°] x150 [°]	200.00	3/BNDL
GSRW 5615	6 x150	100.00	30/PLT				
Series • Uni-Direct	tional • LTDS 28	67					
PART #	SIZE	SQ YDS/ROLL	QUANTITY	PART #	SIZE	SQ YDS/ROLL	QUANTITY
GSRW 7615	6 x150 °	100.00	20/PLT	GSRW 71215	12 x150	200.00	3/BNDL
Series • Uni-Direct	tional • LTDS 35	55 • Direct Ship)				
PART #	SIZE	SQ YDS/ROLL	QUANTITY	PART #	SIZE	SQ YDS/ROLL	QUANTITY
GSRW 8615*	6 x150 °	100.00	20/PLT	GSRW 81215	12 x150 1	200.00	3/BNDL
Series • Uni-Direct	tional • LTDS 43	29 • Direct Ship)				
PART #	SIZE	SQ YDS/ROLL	QUANTITY	PART #	SIZE	SQ YDS/ROLL	QUANTITY
GSRW 9615*	6 x150 °	100.00	20/PLT	GSRW 91215	12 x150	200.00	3/BNDL
0 Series • Uni-Dire	ctional • LTDS 5	160 • Direct Sh	nip				
PART #	SIZE	SQ YDS/ROLL	QUANTITY	PART #	SIZE	SQ YDS/ROLL	QUANTITY
GSRW 10615*	6 x150 ′	100.00	20/PLT	GSRW 101215	12 x150	200.00	3/BNDL
1 Series • Uni-Dire	ctional • LTDS 5	906 • Direct Sh	nip				
PART #	SIZE	SQ YDS/ROLL	QUANTITY	PART #	SIZE	SQ YDS/ROLL	QUANTITY
GSRW 11615*	6´x150´	100.00	20/PLT	GSRW 111215	12´x150´	200.00	3/BNDL

*6'x150' Uni-Directional Geogrid (8-11 Series) available by pallet qty only. Direct ship: Large rolls sizes are not in stock & will direct ship.



ROAD BASE • GEOGRID




Features

- ► Provides excellent stress transfer on roadway projects
- ► Aids in even distribution of load weight & preventing shifting of base material to extend the life of the road
- Stabilizes road base
- ► Provides excellent stress transfer
- ► Prevents deterioration/shifting of base material
- ► Increases road life span

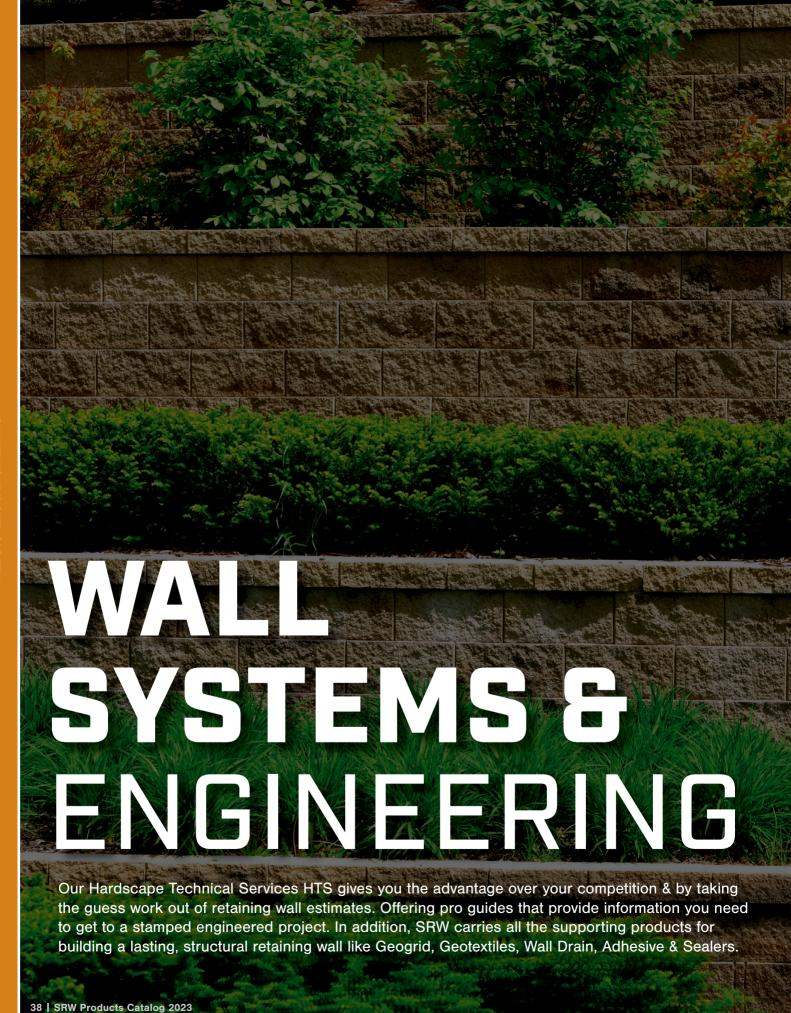
Application

► Sub-Grade Stabilization ► Soft Soils Under Embankments

医院工会员员员员员									
Type 1 • Road Base	Geogrid								
PART #	SIZE	SQ YDS/ROLL	QUANTITY						
GSRW TYPE1 129246	12.9 x246 ´	352.60	1						
Type 2 • Road Base Geogrid									
PART #	SIZE	SQ YDS/ROLL	QUANTITY						
GSRW TYPE2 129164	12.9 x164	235.07	1						
3D Grid T • Road Bas	se Geogrid								
PART #	SIZE	SQ YDS/ROLL	QUANTITY						
G3DT 129246	12.9 x246 ´	352.60	1						
3D Grid HT • Road B	ase Geogrid • Di	rect Ship							
PART #	SIZE	SQ YDS/ROLL	QUANTITY						
G3DHT 129246	12.9 x246 ´	352.60	1						
3D Grid XL • Road B	ase Geogrid • Di	rect Ship							
PART #	SIZE	SQ YDS/ROLL	QUANTITY						
G3DXL 129164	12.9 x164	235.07	1						
Direct ship: Large rolls sizes	are not in stock & will	direct ship.							



ADHESIVE Use to adhere retaining wall caps. Use Rapid-Set Polyurethane adhesive for great results, even in freezing conditions! Page 13 **GEOGRID** Stabilize retaining walls, preventing wall failure & increasing life span. Page 36 **SS5** Use to separate the leveling pad materials from the sub-base which increases strength. Page 30



SLEEVE-IT



Features

- ► Integrates stable fence footings into the support structure of a segmental retaining wall (SRW)
- ► Maximizes land use
- ► Stackable & portable

Application

► Retaining Walls

- ► Easy to install
- ► Made with recycled material
- ► Code compliant: IBC 1015.2, IBC 1607.8.1, & ASCE 7 4.5.1.

Sleeve-It® SD1			
PART #	SIZE	AMT PER CTN	QUANTITY
GSRW SLEEVIT SD1	15.3" x 30.6" x 23.4"	5/BNDL	9 BNDL/PLT

EARTHWORKS



Features

- ► Works on standard concrete block
- ► Creates a mechanical connection with geogrid
- ► A winning combo for strength & longevity ► Works on any size wall
- ► Saves time & money
- Provides strength & longevity
- ► Easy to use & install

Application

► Retaining Walls

Earthworks™									
PART #	SIZE	QUANTITY		PART #	SIZE	QUANTITY			
EAR8/EAR12	8" & 12"	250/CTN		EAR COR	CORNER SPACERS	100/CTN			
FAR10/FAR12-8	10" & TRANSITION	250/CTN	1		·				

WALL DRAIN PRO



Features

- ► A simpler & more effective wall drain
- ► Visually pleasing design
- ► Improves water drainage
- ► Available in 3 colors
- ► No round cuts needed for cylindrical style drains

Application

► Retaining Walls

Wall Drain Pro®						
PART #	SIZE	AMT PER CTN	QUANTITY	PART #	SIZE	AMT PER
WDP-BLACK	1.375" x 14.25" x 7.75"	12/CTN	63 CTNS/PLT	WDP-GRAY	1.375" x 14.25" x 7.75"	12/CTN
WDP-TAN	1.375" x 14.25" x 7.75"	12/CTN	63 CTNS/PLT	WDP-46" NECK	46"	12/CTN

AMERICAN WICK DRAIN



Features

- ▶ Options available: Contact SRW Territory Sales Representative to request a quote
- ► Reduce & redirect subsurface water
- ► Reduce subsurface hydrostatic pressure

CTN

QUANTITY 63 CTNS/PLT 63 CTNS/PLT

- ► Moisture retention for green roofs
- Creates continuous flow path to designated drainage exits

Application

- ► Blindside Walls ► Foundation Walls
- ► Green Roof & Planters
- ► Retaining Walls

American Wick Drain • Direct Ship

Call for product offering & quote.

WALL SYSTEMS & ENGINEERING

HTS PRO GUIDES



► The Pros Guide shows how to plan, estimate materials & build quality retaining walls 8 feet & under. This step-by-step guide makes it easy for you & your customers to achieve stamped engineering for under \$600.

RETAIL-READY HTS "THE PROS GUIDE"

RETAIL-READT HTS	THE PROS GOIDE	
BLOCK SYSTEM	PART #	QUANTITY
Allan Block® Retaining	Wall Systems	
AB® Collection	HTS AB COLLECT RET	10 BOOKS/BOX
AB® Europa Collection	HTS AB EUROPA RET	10 BOOKS/BOX
Anchor™ Retaining Wa	II Systems	
Diamond	HTS DIA RET	10 BOOKS/BOX
Diamond Pro/Stone Cut	HTS DIPRO RET	10 BOOKS/BOX
Highland	HTS HIGH RET	10 BOOKS/BOX
Windsor	HTS WINDSOR RET	10 BOOKS/BOX
Borgert Products		
PanoMur®	HTS PANO RET	10 BOOKS/BOX
Cambridge Pavers		
Cambridge Sigma 6™	HTS CAMB SIGMA6 RET	10 BOOKS/BOX
Cambridge Sigma 8™	HTS CAMB SIGMA8 RET	10 BOOKS/BOX
CornerStone® Retainir	ng Wall Systems	
CornerStone 100	HTS CS 100 RET	10 BOOKS/BOX
FrogStone	HTS FROG RET	10 BOOKS/BOX
MagnumStone	HTS MAGNU RET	10 BOOKS/BOX
StoneLedge	HTS STLED RET	10 BOOKS/BOX
Mirastone	HS MIRA RET	10 BOOKS/BOX
County Materials		
County Block™	HTS CNTY BLOCK RET	10 BOOKS/BOX
County Tribute™	HTS CNTY TRIBUTE RET	10 BOOKS/BOX
County Rib Rock	HTS CNTY RIBROCK RET	10 BOOKS/BOX
County Integrity™	HTS CNTY INTEGRITY RET	10 BOOKS/BOX
Dagistino Products		
Dagblock	HTS DAGBLOCK RET	10 BOOKS/BOX
Earthworks™		
8″	HTS EAR8 RET	10 BOOKS/BOX
12"	HTS EAR12 RET	10 BOOKS/BOX
		<u> </u>

BLOCK SYSTEM	PART #	QUANTITY
ICD® Retaining Wall S	ystems	
Stonewall Select	HTS ICD STNEWLL RET	10 BOOKS/BOX
Keystone® Retaining \	Vall Systems	
Compac	HTS KS COMPAC RET	10 BOOKS/BOX
Country Manor	HTS KS CT MANOR RET	10 BOOKS/BOX
Verazzo	HTS KS VERAZZO RET	10 BOOKS/BOX
Lehi Block Incorporat	ed	
ArtStone	HTS ARTSTONE RET	10 BOOKS/BOX
Pyzique® Retaining W	all Systems Block Incor	porated
Maytrx	HTS MAYTRX RET	10 BOOKS/BOX
RisiStone Inc. Retaini	ng Wall Systems	
Pisa2®/RomanPisa®	HTS PISA RET	10 BOOKS/BOX
Techo-Bloc		
Mini-Creta	HTS MINI-CRETA RET	10 BOOKS/BOX
Monumental	HTS MONUMENTAL RET	10 BOOKS/BOX
Versa-Lok® Retaining	Wall Systems	
Standard	HTS VLSTD RET	10 BOOKS/BOX
Mosaic	HTS MOSAIC RET	10 BOOKS/BOX
Square Foot	HTS VLSQFT RET	10 BOOKS/BOX
Vyking [®] Retaining Wa	II Systems	
Vyking	HTS VYK RET	10 BOOKS/BOX
WestBlock® Retaining	Wall Systems	
Pisa2®/RomanPisa®	HTS PISA RET	10 BOOKS/BOX
World Block™ Retainir	ng Wall Systems	
Knob-Style	HTS WBKNOB RET	10 BOOKS/BOX
Landscape	HTS WBLANDSCAPE RET	10 BOOKS/BOX
Mid-Sized	HTS WBMID RET	10 BOOKS/BOX
V-Interlock	HTS WBVINTERLOCK RET	10 BOOKS/BOX











PLANNING

DESIGN TABLES

INSTALLATION

Stamped engineering is available for the retaining wall blocks featured in The Pros Guide.


Refer to the Pros Guide for more information on walls that will qualify for Stamped Engineering with HTS.

*May apply to walls that are 8 feet and under.

WE CREATE PRELIMINARY DESIGNS FOR HUNDREDS OF DIFFERENT BLOCKS.

Take the Guesswork out of Retaining wall estimates with: ECHNICAL SERVICES FREE Preliminary Designs

Use our FREE preliminary wall design service to prepare accurate retaining wall estimations using SRW products. Preliminary designs can be performed with OVER 70 different retaining walls units.



Free Preliminary Designs Include:

► Exposed/total height designs

GET STARTED TODAY!

2. Email completed form to

1. Download a form from our website:

CustomerService@SRWProducts.com

- Installation guidelines
- ► Material estimates



Preliminary Design Form

PRELIMINARY DESIGN FORM NOTES:

- If the project is simple & just cross sections are required, we may be able to get enough information over the phone
- For more complex site configurations, a sketch or grading plans may be needed
- If a material estimate is desired, a more complete sketch or grading plan will be needed

We can create preliminary designs for hundreds of different blocks.



Stamped Wall Engineering for under *\$600 & in as little as 7 days!

Building codes often require a building permit & structural wall design prepared by a qualified engineer for retaining walls as short as 2' in exposed height. Requirements will vary but Hardscape Technical Solutions makes this process quick & easy!



What We Do

What You Do

- ► Obtain soil sample or soil report, site photos & wall sketches
- Download an HTS request from at SRWProducts.com
- Send Request Form with samples, photos & sketches to us

- ► Review your request
- ► Send your wall project to an HTS certified engineer

What You Get

- ► The Pros Guide: step-by-step instructions for the specific retaining wall unit
- ► Stamped table page & letter from engineer
- ► Geogrid & fabric samples



Looking to reduce time, labor, excavation, & raw material costs on your next project? SRW base replacement options are here to help.

HEXABASE™ • INTERLOCKING BASE REPLACEMENT



Features

- ► Save up to 50%* on excavation costs
- ► Save up to 75%* on fill material costs
- ► 100% permeable: will not trap moisture like similar foam-based products
- ► Interlocking brown panels connect to make a custom-sized base
- ► Follows & conforms to standard guidelines for paver installations
- ► Single panel measures: 19.75" x 19.75" x 1.8"
- ► 100% permeable: will not trap moisture like similar foam-based products
- Designed to be used with traditional edging & spikes
- Resistant to flexing during freeze/thaw cycles

Application

- Standard Paver Installations
- ► Patios & Walkways
- Grass Pavers

HexaBase™ • Interlocking Base Replacement									
PART #	AMT PER CTN	TOTAL SQ FT	QUANTITY	PART #	AMT PER CTN	TOTAL SQ FT	QUANTITY		
GSRW HB CTN	6/CTN	16.15	16 CTNS/PLT	GSRW HB BULK**	1	452.20	168 PCS/PLT		

^{*}Approximate, base reduction will vary depending on location/area & soil quality. **Bulk HexaBase™ available by pallet qty only.

ULTRA DRIVE 3D™ • THREE-DIMENSIONAL DRIVEWAY GRID



Features

- ► Follows & conforms to standard guidelines for paver installation process
- ► Reduces base excavation & fill up to 50% in poor base soil
- ▶ 100% non-biodegradable
- ► Significantly reduce the effects of freeze/ thaw cycles on paver driveways
- Installs easily, no special procedures needed
- Strongest driveway grid in the market


Application

- Paver Driveways
- ► Asphalt Driveways
- Concrete Driveways
- ► Hybrid Installations


Olira Drive 3D • Tille	ee-Dimensional D	riveway Grid					
PART #	SIZE	TOTAL SQ FT	QUANTITY	PART #	SIZE	TOTAL SQ FT	QUANTITY
GSRW UD3D 65150	6.5 ´X150 ´	108.33	12/PLT	GSRW UD3D 125150	12.5 X150 ´	208.33	1

*Approximate, base	reduction will vary	depending on	location/area	& soil quality.
--------------------	---------------------	--------------	---------------	-----------------









SILT FENCE & STAKES



Features

- ▶ SRW Silt Fence is a woven fabric that temporarily controls sediment on construction sites.
- ► Meets most DOT specs
- ► Stakes are pointed for easy install
- Protects water quality in nearby streams, rivers & lakes from sediment in storm water runoff
- ► Silt Fence comes with pre-attached posts

STAKES/ROLL

STAKES ONLY

QUANTITY 9/PLT

QUANTITY

25/BNDL-650/PLT

Silt Fence • Black •	Silt Fence • Black • 70g • 1.25"x1.25"x42" Stakes										
PART #	SIZE	STAKES/ROLL	QUANTITY		PART #	SIZE	STAKES/ROLL				
FCMF S03100	3 x100 ′	13 STAKES	48/PLT		FCMF S031500	3´x1500´	FABRIC ONLY				
FCMF S0310026	3 x100 x	26 STAKES	20/PLT								

Silt Fence • Orange	Silt Fence • Orange • 70g • 1.25″x1.25″x42″ Stakes										
PART #	SIZE	STAKES/ROLL	QUANTITY		PART #	SIZE	STAKES/ROLL	QUANTITY			
FCMFO S03100	3´x100´	13 STAKES	48/PLT		FCMFO S031500	3´x1500´	FABRIC ONLY	9/PLT			
Silt Fence Stakes • A	Silt Fence Stakes • Must be purchased in pallet quantities										

Silt Fence Stakes • A	fust be purchased in pallet quantities						
PART #	SIZE	STAKES/ROLL	QUANTITY		PART #	SIZE	
FCMF STAKE 42 1 1/4	42″x1.25″	STAKES ONLY	840/PLT		FCMF STAKE 48	48″x1.5	

DRAINFIELD



Features

- ► Polyester geotextiles are commercialgrade drainage fabrics.
- ► High puncture resistance
- ► Provide high water flow rates
- ► Excellent filtration

DF1.5 • Spunbond				
PART #	SIZE	SQ YDS/ROLL	QUANTITY	
FD1.5 03300	3´x300´	100.00	42/PLT	
FD1.5 04300	4 x300 x	133.33	42/PLT	
FD1.5 05300	5´x300´	166.67	36/PLT	

PART #	SIZE	SQ YDS/ROLL	QUANTITY
FD1.5 06300	6 x300 °	200.00	36/PLT
FD1.5 12300	12´x300´	400.00	4/BNDL

DF2 • Spunbond							
PART #	SIZE	SQ YDS/ROLL	QUANTITY	PART #	SIZE	SQ YDS/ROLL	QUANTITY
FD2 03300	3´x300´	100.00	42/PLT	FD2 06300	6´x300´	200.00	36/PLT
FD2 04300	4 x300 x	133.33	42/PLT	FD2 12300	12´x300´	400.00	4/BNDL

JUTE MESH





- ► Recommended slope is 3:1
- ► Great for environmentally sensitive erosion control applications
- ► Biodegradable blanket woven from spun jute yarns
- ► Typically provides 6 9 months of erosion control
- ► Wide openings between yarns help keep wildlife safe, open area is 70 - 75%

Jute Mesh			
PART #	SIZE	SQ YDS/ROLL	QUANTITY
FCMB JUTE15 48225	4´x225´	100.00	12/PLT

DANDY PRODUCTS



Features

- ► Soil erosion during construction can find its way to the city's water system through storm sewers, grates & inlets. Because of the potential danger to our environment & sewer systems, the government has required contractors to use a professional-grade inlet filter & to erect their own sediment control solutions & measures when starting any new project. SRW partners with Dandy Products to ensure your small or large projects are protected.
- ► Unique patented designs
- ► Easy-to-see bright orange solutions
- ► Easy to install, maintain, inspect & reuse

Contact SRW Customer Service for custom sizes or overflow ports!











Dandy Curb Sack®		
PART #	SIZE	QUANTITY
DCS 24 24	24″x24″	5/CTN
DCS 30 12	30″x12″	5/CTN

PART #	SIZE	QUANTITY
DCS 36 24	36″x24″	5/CTN

Dandy Curb Bag®		
PART #	SIZE	QUANTITY
DCB 36 24	36″x24″	5/CTN

Dandy Sack®		
PART #	SIZE	QUANTITY
DS 24 24	24″x24″	5/CTN
DS 36 24	36″x24″	5/CTN
DS 48 24	48″x24″	5/CTN

PART #	SIZE	QUANTITY
DS 30 30	30″x30″	5/CTN
DS 36 36	36″x36″	5/CTN

Dandy Bag®		
PART #	SIZE	QUANTITY
DB 36 36	36″x36″	5/CTN
DB RD 24	24" ROUND	5/CTN


PART #	SIZE	QUANTITY
DB 24 24	24″x24″	5/CTN
DB 36 24	36″x24″	5/CTN

Dandy Dewatering Bag®				
PART #	SIZE	QUANTITY		
DDB 10 10	10′x10′	1		
DDB 15 15	15′x15′	1		

PART #	SIZE	QUANTITY
DDB 6 6	6´x6´	1

Find installation instructions at SRWProducts.com

ROCK LOG



- A woven monofilament tube sock filled with rock or aggregate to minimize runoff on hard surfaces or landscape areas.
- ► First & last line of defense for filtration in roadways
- ► Designed to be filled on site

Rock Log		
PART #	SIZE	QUANTITY
FCMBR 7"4'	7″x4′	5/CTN

EROSION & IRRIGATION

SILT SOCK



Features

- ► Environmentally friendly erosion control for wetlands, waterways & general areas under construction.
- ► Filters 90% of sediment from runoff
- ► Easy install, reusable
- ► No equipment needed to install

Silt Sock		
PART #	SIZE	QUANTITY
FCMSS 0820 BLK	8″x20′	8/PLT

STRAW WATTLES





Features

- ► Use these weed-free wattles over bare soil or in conjunction with erosion control blankets, on steep slopes, around drains for inlet protection or as perimeter control for job sites.
- ► Helps stabilize slopes by slowing, spreading & filtering overland water flow
- ► Flexible & conforms to the surface

Straw Wattles*						
PART #	SIZE	QUANTITY	П	PART #	SIZE	QUANTITY
FCMWS 0925	9 ˝X25 ´	12/PLT		FCMWS 1220	12″X20′	8/PLT

*Pallet quantities may vary

TREE WATERING BAGS





Features

- Protect your tree investments & optimize growth with slow release Tree Watering Bags.
- ▶ Ideal for tree trunks up to 4" in diameter or chain multiple bags together for larger trunks.
- ► Holds up to 20 gallons
- ▶ 5 8 hour water release
- ► Commercial grade material
- ► No tools required for installation
- ► Easy to install
- ► Save time & money

Tree Watering Bags			
PART #	SIZE	AMT PER CTN	QUANTITY
TREE BAG 20G CTN 36	20 GAL	36/CTN	35/PLT

TREE WATERING RINGS



- ► Protect your tree investments & optimize growth with slow release Tree Watering Rings.
- ► Holds up to 15 gallons
- ▶ Ideal for tree trunks up to 6" in diameter.
- ▶ 5 8 hour drip time
- ► Two valves for even distribution
- ► Reduces transplant shock & drought stress

Tree Watering Rings			
PART #	SIZE	AMT PER CTN	QUANTITY
TREE RING 15G CTN 24	15 GAL	24/CTN	42/PLT

STRAW BLANKETS



Features

- ► Single or double sided-options.
- ▶ Weed-free straw

- ► Erosion control up to one year
- ► Serves as a mulching layer

	Straw Blankets • Single Sided*				
	PART #	SIZE	SQ YDS/ROLL	QUANTITY	
١	FCMB STSINGLE 4	4´X50´	22.22	40/PLT	
ı	FCMB STSINGLE 4 CTN	4 ´X50 ´	22.22	9/CTN (4CTN/PLT)	

PART #	SIZE	SQ YDS/ROLL	QUANTITY
FCMB STSINGLE	8 X112.5	100.00	25/PLT

Straw Blankets • Double Sided*				
PART #	SIZE	SQ YDS/ROLL	QUANTITY	
FCMB STDOUBLE	8 X112.5	100.00	25/PLT	

COCONUT BLANKETS



Features

- ► 100% coconut, or straw & coconut mix options.
- ► Erosion control up to three years
- ► Serves as a mulching layer

CS-3 • Coconut/Straw Blankets • Double Sided*				
PART #	SIZE	SQ YDS/ROLL	QUANTITY	
FCMB CS81125	8 X112.5	100.00	30/PLT	

CC-4 • Coconut Blankets • 100% Coconut*				
PART #	SIZE	SQ YDS/ROLL	QUANTITY	
FCMB CO81125	8 X112.5	100.00	30/PLT	

TURF REINFORCEMENT MAT





Features

- Provide excellent protection for seeds & newly sprouted grasses or plants
- ► Erosion control greater than three years.
- ► Turf reinforcement for more severe slope applications

PP5-10 • Turf Reinforcement Mat*				
PART #	SIZE	SQ YDS/ROLL	QUANTITY	
FCMB TRM 81125	8 X112.5	100.00	25/PLT	

*Pallet quantities may vary

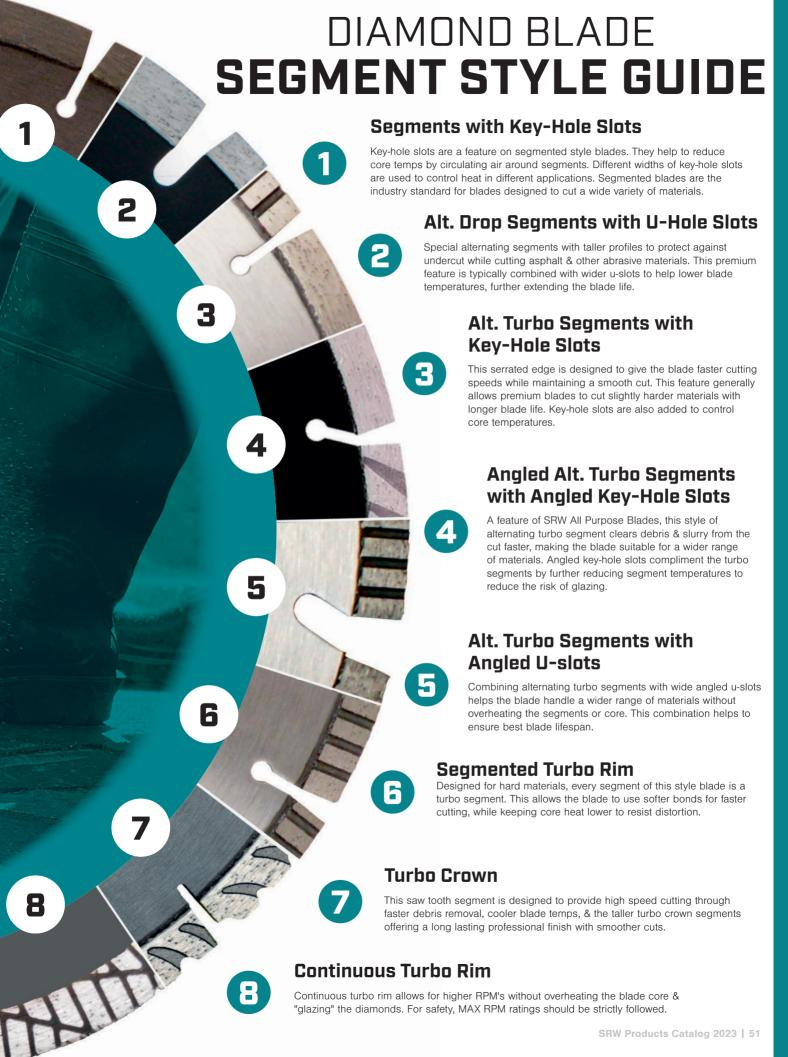
Blanket Accessories

fabric & blankets, we also have all the necessary accessories to go with it. We've got you covered with Staples & Staple Setters.









S	SRVA® PRODUCTS	NATURAL STONE	CONCRETE PAVERS	CLAY PAVERS	WETCAST	MANUFACTURED STONE	BLOCK Retaining Walls	HIGH PSI CONCRETE (5000 OR HIGHER)	REBAR REINFORCED CONCRETE	WIRE MESH REINFORGED CONCRETE	GREEN CONCRETE (12 HRS OR LESS)	GREEN CONCRETE (20 HRS OR MORE)	CURED CONCRETE	ASPHALT	PORCELAIN
	GENERAL PURPOSE														
ES	ALL PURPOSE														
BLADES	ABRASIVE MATERIAL														
	HARD MATERIAL														

GENERAL PURPOSE BLADES



Features

- ► Specifically engineered for use with a variety of general purpose cutting conditions
- ► Standard & premium options available

- **Application**
- ► Brick/Clay
- ► Cured Concrete
- Sandstone
- ► Limestone
- ► Travertine
- ► Retaining Wall Block
- ► Concrete Block
- ► Reinforced Concrete with Wire Mesh

General Purpo	se Di	amond Blad	les (Blue)						
PART #	SIZE	THICKNESS/ SEG HEIGHT	ARBOR	STYLE	SLOT STYLE	SEGMENT STYLE GUIDE NUMBER	COOLING HOLES	GRADE	
BTP 4	4"	.250"/10 MM	7/8″-5/8″	SEG	KEY-HOLE	1	NO	STANDARD	
BU04.5	4.5″	.080″/8 MM	7/8″-5/8″	CONT. TURBO RIM	NONE	8	YES	STANDARD	
BU045 SEGMENT	4.5″	.060″/8 MM	7/8″-5/8″	SEG	KEY-HOLE	1	NO	STANDARD	
BU07	BU07 7" .095"/10 MM UNIVERSAL CONT. TURBO RIM		NONE	8	YES	STANDARD			
BU070 SEGMENT	7″	.080″/8 MM	UNIVERSAL	SEG	KEY-HOLE	1	NO	STANDARD	
BU09	9″	.090″/10 MM	5/8″-7/8″	TURBO SEG	KEY-HOLE	6	NO	STANDARD	
BGPC09	9″	.090″/10 MM	5/8″-7/8″	SEG	KEY-HOLE	1	NO	PREMIUM	
BU10	10″	.095"/10 MM	UNIVERSAL	SEG	KEY-HOLE	1	NO	STANDARD	
BGPC10	10″	.095"/10 MM	7/8″-5/8″	SEG	KEY-HOLE	1	NO	PREMIUM	
BU12	12″	.125"/10 MM	1"/20 MM	SEG	KEY-HOLE	1	NO	STANDARD	
BGPC12	12″	.125″/12 MM	1"/20 MM	SEG	KEY-HOLE	1	NO	PREMIUM	
BU14	14″	.125"/10 MM	1"/20 MM	SEG	KEY-HOLE	1	NO	STANDARD	
BGPC14	14″	.125″/12 MM	1"/20 MM	SEG	WIDE KEY-HOLE	1	NO	PREMIUM	
BGPZ14	14″	.125″/15 MM	1"/20 MM	ALT TURBO SEG	KEY-HOLE	3	YES	PREMIUM	
BGPX14	14″	.125″/15 MM	1"/20 MM	TURBO/CROWN	NARROW U-SLOT	7	YES	PREMIUM	TOP PERFORMING BLADE!

ALL PURPOSE BLADES



Features

- ► Designed to cut a variety of materials from concrete & asphalt to stone
- ► Standard & premium options available
- ► Can be used on a wide variety of materials

Application

- ► Brick/Clay
- ► Asphalt
- ► Sandstone
- ► Limestone
- ▶ Travertine
- ► Retaining Wall Block
- ► Concrete Block
- ► Reinforced Concrete with Wire Mesh/Rebar
- ► Green/Cured Concrete

П	All Purpose Dia	amon	d Blades (R	ed)						
	PART #	PART # SIZE THICKNESS/ SEG HEIGHT ARBOR STYLE		SLOT STYLE	SEGMENT STYLE GUIDE NUMBER	COOLING HOLES	GRADE			
	BVAP14 14" .125"/13 MM 1"/20 MM ALT TURBO		ALT TURBO SEG	ANGLED U-SLOT	5	YES	STANDARD			
	BPAP14 14" .125"/13 MM 1"/20 MM ANGLED ALT TURBO SEG		ANGLED KEY-HOLE	4	YES	PREMIUM				

ABRASIVE MATERIAL BLADES



Features

- ► Designed for cutting abrasive materials that wear away most blades quickly
- ▶ Premium blade for long-term reliability

Application

- Asphalt
- ► Green Concrete (12 hours or less)

Abrasive Material Diamond Blades (Green)													
PART #	SIZE	THICKNESS/ SEG HEIGHT	ARBOR	STYLE	SLOT STYLE	SEGMENT STYLE GUIDE NUMBER	COOLING HOLES	GRADE					
BAMA14	14″	.125"/10 MM	1"/20 MM	ALT DROP SEG	U-SLOT	2	NO	PREMIUM					

HARD MATERIAL BLADES



Features

- Designed to provide fast cutting with minimal spalling
- ► Standard & premium options available
- Specifically engineered for use with a variety of general purpose cutting conditions

► For use on even the most abrasive materials

Application

- ► Cured Concrete
- ► Granite
- ► Bluestone
- Wetcast
- Pavers
- Natural Stone
- ► Reinforced Concrete with Wire Mesh/Rebar
- ► Porcelain*

Hard Material	ard Material Diamond Blades (Yellow)												
PART #	SIZE	THICKNESS/ ARBOR STYLE		SLOT STYLE	SEGMENT STYLE GUIDE NUMBER	COOLING HOLES	GRADE						
BPPB4.5	4.5″	.050″/10 MM	7/8″-5/8″	CONT TURBO RIM	NONE	8	YES	PREMIUM	DESIGNED TO CUT PORCELAIN				
BPPC12	12″	.125″/12 MM	1"/20 MM	SEG TURBO	KEY-HOLE	6	YES	STANDARD					
BPPB14	14″	.087"/10 MM	1″	CONT TURBO RIM	NONE	8	YES	PREMIUM	DESIGNED TO CUT PORCELAIN				
BPPC14	14″	.125″/12 MM	1"/20 MM	SEG TURBO	KEY-HOLE	6	NO	STANDARD					
BUSA HM14	BUSA HM14 14" .125"/12 MM 1"/20 MM ALT TURBO SEG		KEY-HOLE	3	NO	PREMIUM	MADE IN THE USA						

^{*}BPPB blades are the only hard material blades designed to cut porcelain.

TURBO CUP WHEEL



Features

Single Turbo Cup Wheel:

 Single turbo style for increased grinding speed. Ideal for removing material in high spots.

Double Turbo Cup Wheel:

 Double turbo style for faster/ more aggressive grinding & added diamonds/segments for longer life.

Single Turbo C	up Wh	ieel				
PART #	SIZE	ARBOR	STYLE	GRADE		
BCW 4.5 ST	4.5″	5/8"-11 THREADED	SINGLE TURBO	STANDARD		

Double Turbo Cup Wheel										
PART #	SIZE	ARBOR	STYLE	GRADE						
BCW 4.5 DT	4.5″	5/8"-11 THREADED	"-11 THREADED DOUBLE TURBO STA							

DON'T SEE WHAT YOU NEED? SIMPLY ASK.

We're here to help! Call us at 800.752.9326





HEAVY-DUTY CONSTRUCTION SPRAYER



Features

- ► Use with SRW Sealers
- ▶ Galvanized steel

Application

- Works well with all SRW sealers.
- ► Can handle up to 35% solids
- ► Ideal for commercial applications

Heavy-Duty Construct	ion Sprayer	
PART #	SIZE	QUANTITY
SSSP SPRAYER GALV	3.5 GAL	1/BOX

SLIT FOAM ROLLERS





Features

Application

► Applies SRW sealers evenly

- ► SRW Slit Foam Roller: Designed for use with any SRW water based sealer.
- ► Works great on textured surfaces
- ► Remains spongy & will not compress
- ► SRW Slit Foam Roller X-treme: Designed for use with solvent-based products. Also works well with all

SRW Slit Foam Roller										
PART #	SIZE	QUANTITY								
SSSFR CTN	13/16" ROLLER 12/CTN									
SRW Slit Foam Roller X-treme										
PART #	SIZE	QUANTITY								
SSSFR XTR CTN	1/2" ROLLER	12/CTN								

SR SLIP-RESIST"



Features

- ► Add this polypropylene particle mixture to a SRW sealer to create a textured surface
- ► Improves slip resistance
- ► Adds invisible grip

SRW sealers.

- ► Can be used with all SRW Products film-forming sealers
- ▶ 1:1 ratio; 1pouch per 1gal

Application

- Specialty Seal™: 2PX, PRX
- ▶ Premium Seal™: LGX, LGX VOC, HGX, HGX VOC, DG, DG VOC
- Paver Seal™: LG, HG

SR Slip-Resist [™]		
PART #	SIZE	QUANTITY
SSSR PG	3.2 OZ BAG	12/CTN

PATH STABILIZER



Features

- ► Covers up to 75 sq. ft. per 5 gallons
- ► One easy-to-use formula ideal for both commercial & residential applications
- ▶ Liquid bonding agent that controls dust
- ► Stabilizes pathways & patios
- ► Minimizes tracking & weed growth

Application

- ► Decomposed Granite
- ► Crushed Stone 3/8"-1/4" minus
- ► Pathways & Patio Areas

Path Stabilizer [™]									
PART #	SIZE	AMT PER CTN	QUANTITY						
TAC PATH 5GAL	5 GAL	1	36/PLT						

MULCH STABILIZER™



Features

- ► Covers up to 200 sq. ft. per gallon
- ► Locks mulch in place
- Easy to use
- ► Enhances color & prevents fading
- ▶ Dries clear
- ► Flexible bond
- ► Helps prevent weed growth

Application

- ► Colored & Natural Mulch ► Pine Straw
- ► Synthetic Mulch

► Sand & Dirt

	Mulch Stabilizer [™]							
	PART #	SIZE	AMT PER CTN	QUANTITY	PART #	SIZE	AMT PER CTN	QUANTITY
Ì	TAC MULCH CTN	1 GAL	4/CTN	36 CTNS/PLT	TAC MULCH 5GAL	5 GAL	1	36/PLT



MULCH STABILIZER

Not only prevents your mulch from moving around during weather events or wind, but it also provides a protective barrier that will help reduce the washout of pigmented fibers.

SF-8™ DISPENSER GUN



Features

- ► Stainless steel rod
- ► Steel extension
- ► Fully adjustable dial
- Turn adjustable dial clockwise to prevent release during transport or in storage
- Rod gasket lifetime (wear): >100,000 cycles
- ► See adhesive on pg 13

SF-8 [™] Dispenser Gun	
PART #	QUANTITY
SF8G	1/BOX

SF-8™ CLEANER





Features

- Twists on the SF-8[™] Dispenser for easy cleaning
- ► Includes spray nozzle for spot cleaning on the job site
- ▶ 16 oz can for extended use
- ► See adhesive on pg 13

SF-8™ Cleaner					
PART # SIZE AMT F	PER CTN QUANTITY				
CSF8 16 OZ 12	/CTN 84 CTNS/PLT				



DON'T FORGET, WHEN PURCHASING SF-8 ADHESIVE & DISPENSER GUN TO INCLUDE A CAN OF CLEANER.

Not only can the SF-8 cleaner be used to maintain the quality of the gun, it comes with an easy to use attached nozzle for quick jobsite cleanups.

SPIKES, STAKES, STAPLES & PINS

STAPLES SRW

500 STARIES

50

STAPLES

11 GA. STEEL

6"x1"x6"

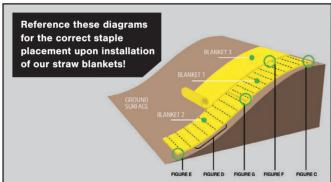
Features

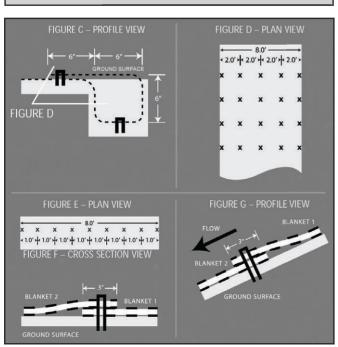
► Many sizes & finishes with convenient packaging options



- ► **Spikes:** Paver Rail[™] & timber
- ► Staples & Pins: fabric, geogrid, erosion control product installation, irrigation, & newly laid sod







	Spikes • Bulk Carton					
	PART #	SIZE	AMT PER CTN	QUANTITY		
Α	FCMST 12-50#	12" SMOOTH	50 LBS/CTN	48 CTNS/PLT		
В	FCMST 10-50#	10" SMOOTH	50 LBS/CTN	48 CTNS/PLT		
С	FCMST 10-50#SS	10" SPIRAL	50 LBS/CTN	48 CTNS/PLT		
D	FCMST 10-50# GALV	10" GALVANIZED	50 LBS/CTN	48 CTNS/PLT		

	Landscape Staples • Boxed •11 gauge				
	PART # SIZE AMT PER CTN QUA				
F	FCMST D100	6″	100/BOX*	12 BOX/CTN	

	Landscape Staples • Bagged •11 gauge					
	PART #	SIZE	AMT PER CTN	QUANTITY		
F	FCMST 620240	6″	20/BAG*	12 BAGS/CTN		
F	FCMST 650500	6″	50/BAG*	10 BAGS/CTN		

	Landscape Staples • Bulk Cartons • 11 gauge				
	PART #	SIZE	AMT PER CTN	QUANTITY	
Е	FCMST 8500	8″	500/CTN*	50 CTNS/PLT	
F	FCMST 61000	6″	1000/CTN*	60 CTNS/PLT	
G	FCMST 41000	4″	1000/CTN*	60 CTNS/PLT	

	irrigation Staples			
	PART #	SIZE	AMT PER CTN	QUANTITY
Н	FCMST 6251000-I	6″	25/BAG*	40 BAGS/CTN
Н	FCMST 61000-I	6 <i>"</i>	1000/CTN*	60 CTNS/PLT

	Round Top Pins			
	PART #	SIZE	AMT PER CTN	QUANTITY
1	FCMST 6-RT1000	6″	1000/CTN*	75 CTNS/PLT

^{*}Counts vary by weight

PIN POUNDER & STAPLE SETTER



Features

► Magnetic ends keep the pin/staples in place

Application

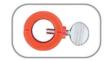
- ▶ Pin Pounder: for round top pins
- ▶ Staple Setter: use with 11 gauge, 1" steel staples of any length

STAPLE SETTER

Pin Pounder					
PART #	LENGTH	QUANTITY			
FCMST 6-RT POUND	39″	1/BOX			
Staple Setter					
PART #	LENGTH	QUANTITY			
FCMST STAPLE SETTER	42″	1/BOX			

STRINGALONG™







- ► Makes raising & lowering elevations easy ► Ability to create three to four different
- ► Easily visible from a distance, unlike pencil marks
- Take down the line & put it back up without measuring
- lines from different directions at one time
- ▶ Built to last from nylon with a brass insert & zinc coated thumbscrew
- ► Fits round stakes up to 1"

DESCRIPTION

Application

- ► Hardscaping
- Surveying
- Fencing

PΔRT #

► Concrete & Masonry

QUANTITY

StringAlong [™] Collars					
PART #	DESCRIPTION	QUANTITY			
FCSTR COLLAR 10 PK	10 PACK	10 COLLARS			
StringAlong [™] Display					
PART #	DESCRIPTION	QUANTITY			
PART # FCSTR COLLAR DISP	DESCRIPTION DISPLAY	QUANTITY 50 COLLARS			
	DISPLAY				

COMBO PACK

COLLARS & STAKES

. ,	D 2001111 11011	ασ,		D = 0011111 11011	407
FCSTR COLLAR 10 PK	10 PACK	10 COLLARS	FCSTR COLLAR REFILL	REFILL	50 COLLARS
StringAlong [™] Display					
PART #	DESCRIPTION	QUANTITY			
FCSTR COLLAR DISP	DISPLAY	50 COLLARS			
Combo Pack with Stri	ngAlongs™				

STRINGALONG™ STAKES

Features

10 COLLARS

10 STAKES

- ▶ 24" tall, 3/4" round steel
- ► Holes for quick nailing
- Pointed Tip
- ► Reusable



Application

- ► Concrete & Masonry
- ► Setting line levels
- ► Use with SRW's StringAlong
- ► Plant Support Surveying

StringAlong [™] Stakes					
PART #	DESCRIPTION	QUANTITY			
FCSTR STAKE 10 PK	3/4"x24" FORMING STAKE	10 STAKES			

CAULKING GUNS



Features

Premium Caulking Gun:

- ▶ 18:1 Thrust Ratio
- ► Professional Grade
- ► Spout Cutter/Seal Puncture Tool
- ► Revolving Barrel/ Zinc Handle

Standard Caulking Gun:

- ▶ 10:1 Thrust Ratio
- ► Ladder Hook & Thumb Release
- ► Smooth Rod Cradle
- ► Heavy Duty Steel Construction

Economy Caulking Gun:

- ▶ 3:1 Thrust Ratio
- ► Non-Drip for Easy Cleanup
- ► Smooth Rod Cradle
- ► Heavy Duty Steel Construction

Premium Caulking Gu	ın						
PART #	MODEL #	SIZE	AMT PER CTN	PART #	MODEL #	SIZE	AMT PER CTN
CG00002	250	10 OZ	6/CTN	CG00004	255	28 OZ	6/CTN
Standard Caulking Gu	ın					•	
PART #	MODEL #	SIZE	AMT PER CTN	PART #	MODEL #	SIZE	AMT PER CTN
CG00005	101	10 OZ	12/CTN	CG00006	105	28 OZ	6/CTN
Economy Caulking G	ın						
PART #	MODEL #	SIZE	AMT PER CTN	PART #	MODEL #	SIZE	AMT PER CTN
CG00001	012	10 OZ	24/CTN	CG00003	035	28 OZ	6/CTN

6 MIL. POLY SHEETING



Features

- ▶ Weed control
- ► Zero permittivity

Application

► Runoff mitigation

- ► Easy to cut, easy to use
- ► Tear resistant
- Moisture retention for concrete curing
- Project protection from rain

6 Mil. Poly Sheeting*								
PART #	SIZE #	AMT PER CTN	QUANTITY		PART #	SIZE	AMT PER CTN	QUANTITY
FBPF6 06100	6´X100´	1	100 CTNS/PLT		FBPF6 20100	20 X100 ´	1	25 CTNS/PLT
FRPF6 10100	10 'X100 '	1	48 CTNS/PLT	'				

^{*}Contact Customer Service at 800-752-9326 for other available sizes

STRETCH WRAP





Features

 SRW offers a range of stretchable, highly elastic plastic film that keeps items tightly bound.

Stretch Wrap			
PART #	SIZE	GAUGE	QUANTITY
SW 1751500 65 GA	17.5 ˝X1500 ´	65	4/CTN
SW 181500 70 GA	18 "X1500 '	70	4/CTN

PART #	SIZE	GAUGE	QUANTITY
SW 181000 120 GA	18″X1000′	120	4/CTN





Features

- One 50 lb. bag covers 13 17 linear feet.
- ► Variation will depend on application & type of subsurface material used
- ► Fiber reinforced for maximum strength
- ► Fast set time
- ► Rigid yet flexible support
- ► Polymer-modified for flexibility

Application

- ► Pavers & Permeable Pavers
- ► Open Graded Base

Crete-Rail [™]		
PART #	SIZE	QUANTITY
CRAIL 50	50 LB BAG	49 BAGS/PLT

UNIVERSAL PAVER RAIL

Features

- ► Permanent & invisible barrier between hardscapes & other landscape materials > Best all-around product
- ► Product height 1- 7/8"



Application

- ► Straight & curved applications
- ► For use with spikes, staples or stakes

Universal Paver Rail™ • Height 1 7/8"								
PART #	SIZE #	AMT PER CTN	QUANTITY					
PRAIL UNIV	7´8″	12/BNDL	48 BNDLS/PLT					

15' Universal Paver Rail available by special order-pallet qty only.

LOW PROFILE PAVER RAIL

Features

- ► Can be installed against wetcast or natural stone to prevent shifting
- ▶ Product height 1-3/16"
- ► Ideal for natural stone



Application

- ► Low profile applications
- ► For use with spikes, staples or stakes

Low Profile Paver Rail™ • Height 1 3/16"								
PART #	SIZE #	AMT PER CTN	QUANTITY					
PRAIL UNIVLP	7´8″	12/BNDL	48 BNDLS/PLT					

FLEX PAVER RAIL

- ► Can be applied on both straight & curved applications
- ► Product height 1- 7/8"
- ► Most flexible option



- ► Straight & curved applications
- ► For use with spikes or staples

Flex Paver Rail™ • Height 1 7/8"									
PART #	SIZE #	AMT PER CTN	QUANTITY						
PRAIL EX	7´8″	12/BNDL	48 BNDLS/PLT						

RESOURCE BREFENCE

We have created excellent resources in marketing & educational materials as well as high quality displays to showcase SRW Products. All making it easy & stylish in selling our products. To find these resources & so much more, visit the Dealer Resources tab on SRWProducts.com or contact your local Territory Sales Representative.

RETAIL DISPLAYS

▶ We make selling our products simple by providing a variety of marketing materials & retail displays. These high quality displays will showcase SRW Products with style and ease.



Narrow Sealer Display							
PART #	DIMENSIONS	WEIGHT					
MSIDE	72"H X 28"W X 24"D	73 LBS					



Fabric Displa		
PART #	DIMENSIONS	WEIGHT
MMETAL RACK	72″H X 28¼″W X 27″D	45 LBS



Adhesive Dis	play	
PART #	DIMENSIONS	WEIGHT
ADISPLAY	67"H X 16"W X 16"D	40 LBS

ONLINE RESOURCE



▶ Our online resources are available 24/7 to help you get your project done right. With how-to videos & installation instructions, you'll have everything you need to make your next job efficient and successful.

POINT-OF-PURCHASE MATERIALS



- ▶ In the hardscape industry, product information & instructions are vitally important. SRW Products offers a variety of printed materials to help you communicate with customers. Increase sales by keeping your retail displays stocked with print material & product samples.
- ► Materials available: Catalogs, Flyers, Brochures, Product Samples, Signage & More!

Contact your local Territory Sales Representative today to order

9	SRVA SURFACE APPLICATION	RETAINING WALLS	PAVERS/CONCRETE	POOL COPINGS	NATURAL STONE & Veneers	MANUFACTURED Stone	BRICK	OUTDOOR KITCHEN	MASONRY	METALS	МООВ	FOAMBOARD	MOST PLASTIGS	GLASS & MIRROR	CERAMIC TILE	FIRE PITS
l .																
	VERTICAL INSTANT LOCK*															
SIVE	VERTICAL INSTANT LOCK* SUPERIOR STRENGTH SOLVENT															
ADHESIVE	7 7 7 7															

*Always make sure at least one surface is porous. Always test in a small area. Check product label for interior/exterior use.

	•												
S	SRVA® PRODUCTS SURFACE APPLICATION	CONGRETE PAVERS	CLAY PAVERS	CONCRETE Permeable pavers	WETCAST	GRANITE/QUARTZ	MARBLE/TRAVERTINE	LIMESTONE	BLUESTONE/ Sandstone	BLOCK Retaining Walls	MANUFACTURED Stone	STAMPED CONCRETE	SEALER/GLEANER Gategory
	PS PENETRATING												=
	LG LOW GLOSS												PAVER SEAL
	HG HIGH GLOSS												PAV
	PSX PENETRATING X-TREME												
	LGX LOW GLOSS X-TREME		_	_						_			SEAL
60	HGX HIGH GLOSS X-TREME												PREMIUM SEAL
SEALERS	DG DUAL GUARD												PRE
S													
	PRX PAVER RESTORE X-TREME												
	SGX STAIN GUARD X-TREME									_			EA
	JS JOINT STABILIZER												LTY S
	CG COUNTER GUARD												SPECIALTY SEAL
	S-PS PENETRATING												S
	S-PSX PENETRATING XTREME												
	PW PAVER WASH												W W
	DW DUAL WASH												GENERAL CLEAN
	FF FFFI ODFOOFWOF												
S	EF EFFLORESCENCE					-				-			
EANERS	M³C MOLD, MOSS & MILDEW												EAN
흥	CDX CLEANER DEGREASER X-TREME												Y CLE
	RE RUST ELIMINATOR												SPECIALTY CL
	OC ORGANIC STAIN CLEANER					-				-			SPEC
	XY XYLENE SOLVENT												
	SS SEALER STRIPPER												

Always test a small area. Check product label for interior/exterior use. Refer to surface material manufacturer's recommendations on whether or not to seal.

S	SRVE® PRODUCTS SURFACE APPLICATION	NATURAL STONE	CONCRETE PAVERS	CLAY PAVERS	WETCAST	MANUFACTURED Stone	BLOCK Retaining Walls	HIGH PSI CONCRETE (5000 OR HIGHER)	REBAR REINFORCED Concrete	WIRE MESH Reinforced Concrete	GREEN CONCRETE (12 HRS OR LESS)	GREEN CONCRETE (20 HRS OR MORE)	CURED CONCRETE	ASPHALT	PORCELAIN
	GENERAL PURPOSE														
BLADES	ALL PURPOSE														
BLA	ABRASIVE MATERIAL														
	HARD MATERIAL														

	GEOGRID: CROSS REFERENCE CHART														
SR	N	STR	ATA	SYNTEEN		MIRAFI		TENSAR		CARTHAGE		VERSA-LOK		GEOSTAR	
Series	LTDS	Stratagrid [®]	LTDS	SF	LTDS	Miragrid [©]	LTDS	MSE/HS	LTDS	GX [®]	LTDS	VersaGrid	LTDS	GeoGrid	LTDS
Universal	688	_	_	_	_	_	_	_	_	_	_	_	_	MG100	963
3 Series	1161	SG150	939	SF20	1161	2XT	1202	UX 1100	1450	SF20	1161	_	_	HP100	1155
5 Series	2064	SG200	1919	SF35	2064	3XT	2104	UX 1400	1760	SF35	2064	VG3	2064	HP200	2057
7 Series	2867	SG350	2666	SF55	2867	5XT	2826	UX1500	2860	SF55	2867	VG5	2867	HP300	2862
8 Series	3555	SG500	3412	SF65	3555	7XT	3547	UX1600	3620	SF65	3555	_	_	_	_
9 Series	4329	SG550	4346	SF80	4329	8XT	4449	UX1700	4390	SF80	4329	VG8	4329	HP500	4404
10 Series	5160	SG650	5332	SF90	5160		_	UX1800	5080	SF90	5160	_	_	_	_
11 Series	5906	SG700	6292	SF110	5906	10XT	5712	-	_	SF110	5906	_	_	HP700	5929
				SRW F	loadbas	e Geogri	ds are a	lso available. C	all for quote a	and individua	l specs.				

	GEOGRID SPECIFICATIONS											
PROPERTIES	Units	3 Series	5 Series	7 Series	8 Series	9 Series	10 Series	11 Series				
Long Term Design Strength	lb/ft, MD	1161	2064	2867	3555	4329	5160	5906				
Aperture Size (avg)	MD x CMD	.79" x 1"	.79" x 1"	.79" x 1"	.79" x 1"	.79" x 1"	.63" x 1"	.63" x 1"				
Design Strength Properties	RFCR/ RFID /RFD	1.51/1.05 /1.10	1.51/1.05 /1.10	1.51/1.05 /1.10	1.51/1.05 /1.10	1.51/1.05 /1.10	1.51/1.1 /1.05	1.51/1.05 /1.1				
Wide Width Tensile Strength	% Ultimate, MD	2025	3600	5000	6200	7550	9000	10300				
Roll Widths	ft	4, 6, 12	6, 12	6, 12	6, 12	6, 12	6, 12	6, 12				
Comparitive Products		Mirafi 2XT Strata SG150	Mirafi 3XT Strata SG200	Mirafi 5XT Strata SG350	Mirafi 7XT	Mirafi 8XT Strata SG550	_	_				
Specifications current	at the time of	printing. Call	SRW Product	ts 800-752-93	26 for inquirie	es.						

ROAD BASE	GRID S	PECIFICA	ATIONS
PROPERTIES	Units	Type 1	Type 2
Ultimate Strength	MD	850	1310
	XMD	1300	1970
Tensil at 2% Strain	MD	580	810
	XMD	920	1340
Load at 5% Strain	MD	280	410
	XMD	450	620
Aperture Size (avg)	MD	1.06"	1.10"
	XMD	1.45"	1.49"
Min. Rib Thickness	MD x	.03"	.05"
	CMD	.03"	.05"
Roll Widths	ft	13.1'	13.1'
Comparitive	_	Mirafi	Mirafi
Products		BXG110	BXG120



TECHNICAL PRODUCT INFORMATION

One of the benefits of partnering with SRW Products is our dedication to customer service & support. We also provide our product technical data sheets & safety data sheets on our website.



Our Product Manager team is also available to help answer technical questions you might have. Call us, or contact us through our website.



GEOTEXTIL	E SPECIFIC	ATIONS		NON-WOVE	N FABRICS		WOVEN FABRICS		
PROPERTIES	TEST	UNITS	NW4	NW4.5	NW6	EC8	SS5	SS6	
Weight (typical)	D5261	oz/sq yd	4	4.5	6	8	4	6	
Grab Tensile Strength	D4632	lbs	100	120	160	205	200	315	
Grab Elongation	D4632	%	50	50	50	50	15	15	
Trap-Tear Strength	D4533	lbs	45	50	60	80	75	120	
CBR Puncture	D6241	lbs	300	340	410	535	700	900	
Water Flow Rate	D4491	gpm/ft²	140	135	110	95	5	4	
Permittivity	D4491	1/sec	2	1.7	1.5	1.4	.05	.05	
UV Resistance (500 hr)	D4355	%	70	70	70	70	70	70	
Apparent Opening Size	D4751	US Sieve	70	70	70	80	40	40	
Specifications current at the t	ime of printing. Call SF	RW Products 800-752-	-9326 for inquiries.						

	LANDSCAPE FABRIC CROSS REFERENCE CHART										
SRW	DEWITT	FABRISCAPE	HANES	Ground Cover Industries							
Residential (6 yr)	6 yr Weed Barrier	-	_	180 Series							
Contractor (10 yr)	_	1	Weed Barrier (Pro Ion)	_							
Professional (15 yr)	12 yr Weed Barrier	-	Weed Barrier (Pro Ion Plus)	395 Series							
SB2 (10 yr)	Typar Premium/Contractor's Select	Commercial Weed Stopper	Pro Steel	_							
SB3 (20 yr)	Typar Professional/Contractor's Select Plus	Professional Spunbond	Pro Steel Plus	295 Series							
GC3	_	Woven Ground Cover	Ground Cover (Pro Gold)	_							
GC PRO	Sunbelt	ı	_	320 Series							
LS3	Filter Fabric	Professional Non-Woven	Filter Fabric	_							
Pro Plus IV	Professional Max Weed Control	Woven Weed Restrictor	Pro Platinum	400 Series							
Pro Plus V	Pro 5	Woven Weed Restrictor Plus	Pro Platinum Plus	500 Series							

These cross-reference tables are for comparison only. This information has been obtained from the manufacturers' literature or website. It is the users' responsibility to verify that this is the most current information. All final geogrid/construction comparisons should be determined by a licensed design engineer.

	CONSTRUCTION FABRIC CROSS REFERENCE CHART											
SRW	MIRAFI	WILLACOOCHE	US FABRICS	CARTHAGE	SKAPS							
NW4	140NC	400N	US 115NW	FX 40HS	GT 140							
NW4.5	140N	450N	US 120NW	FX 45HS	GT 142							
NW6	160N	600N	US 160NW	FX 60HS	GT 160							
NW7	170N	700N	US 180NW	FX 70HS	GT 170							
EC8	180N	800N	US 205NW	FX 80HS	GT 180							
NW10	1100N	1000N	US 270NW	FX 100HS	GT 110							
NW12	1120N	1200N	US 300NW	FX 120HS	GT 112							
NW16	1160N	1600N	US 380NW	FX 160HS	GT 116							
SS5	500X	200W	US 200	FX 55	SW 200							
SS6	600X	315W	US 315	FX 66	SW 315							

	HIGH PERFO	RMANCE FABRIC	CROSS REFER	ENCE CHART	
SRW	MIRAFI	WILLACOOCHEE	US FABRICS	CARTHAGE	SKAPS
SRW 270HP	HP270	WINFAB 270HP	US 2500	FX-270MF	M220
SRW 370HP	HP370	WINFAB 370HP	US 3600	FX-370MF	M330
SRW 4x4	HP565	WINFAB 4x4	US 4800	FX-370MF	M440
SRW 570HP	HP570	WINFAB 570HP	US 4800	FX-370MF	-
SRW 770HP	HP770	WINFAB 770HP	US 7200	_	_
SRW MM300	FW300	WINFAB 2300	US 830	Carthage 12% HD	-
SRW MM402	FW402	WINFAB 2197	US 1540	Carthage 15%	M404
SRW MM403	FW403	WINFAB 2403	US 840	Carthage 10% HD	_
SRW MM404	FW404	WINFAB 2404	US 230	Carthage 4% HD	_
SRW MM700	FW700	WINFAB 2199	US670	Carthage 6%	M706
Permeable 350	_	_	_	_	_

Stonnected!



@ SRWproducts



















Contact us: 800-752-9326
View our digital catalog at SRWProducts.com